

Microbiological Control



Table of Contents

- Microbiological Enumeration
 - 6 Membrane Filters
 - 28 Filtration Equipment
- Sterility Testing
 - 60 Sterisart® Universal Pump
 - 61 Sterisart® NF Sterility Test Disposables
- Mycoplasma Contamination Control
 - 68 Microsart® AMP Mycoplasma
- Air Monitoring
 - 72 MD8 airscan®
 - 73 AirPort MD8
 - 74 Gelatine Membrane Filters
 - 75 BACTair™ Big Impact
 - 76 Accessories
- Chemical Compatibility
 - 82 Filter Materials & Mini Cartridges
 - 84 Filter Holder | Cartridge Housing | O-ring Materials
 - 86 Ready-to-Connect Filtration Units
 - 88 Index











Gridded Cellulose Nitrate Membrane Filters (Cellulose Mixed Ester) acc. to ISO Standards



Sterile and Individually Packaged, for Colony Counting

Sterile, individually packed filters have long become standard for routine microbiological quality control because of the user benefits they offer.

They are pre-sterilized and ready-to-use and save preparatory time. As they are individually packed, they avoid the possibility of contamination of remaining filters in opened packs and conform with GLP, having filter identification and lot number printed on each individual envelope.

The increasing demand on these filters required the construction of a new packaging machine with ultra-modern stamping. Each membrane is checked to ensure it is not damaged in any way, is positioned correctly with no slippage under the edge seal, has perfect grid printing and is free of particles. Each envelope is checked for readable lettering. Quality control par excellence!

These membrane filters are in accordance with the following norms: ISO 7704, ISO 7899-2, ISO 8199, ISO 9308-1 and ISO 16266. In addition to this they have been manufactured for use especially at the same time with Sartorius Stedim Biotech Nutrient Pads in accordance with the AFNOR (French Standards). the American Petroleum Institute, the American Society for Microbiology, the APHA Standard Methods, the Association of Official Analytical Chemists, the British Drinking Water Guideline, the British Standards, the DGHM (German Association of Hygiene and Microbiology), the DIN Guidelines (German Standards), the European Brewery Community, the European Drinking Water Guideline 98/83, the European Pharmacopoeia, the German Pharmacopoeia, the International Commission for Uniform Methods of Sugar Analysis, the International Dairy Federation, the International Fruit Juice Producers, the ISO Guidelines, the LMBG (German food law), the method described by Lanaridris & Lafon-Lafourcade, the method described in the journal of Food Protection, the method described in the journal of the Institute of Brewing,

the methods of the Central European Brewery Commission, the MNO (Mineral | Table Water Guideline), the National Canners Association, the testing procedures for packaging stuff, the U.S. Environmental Protection Agency, the United States Pharmacopoeia, the US Department of Agriculture, the VLB (German Institute of Brewery), the Zentral-blatt für Hygiene (Journal of Hygiene), the US Federal Drug Administration and Internal Standard Operation Procedures.

The Membrane Filters

All membranes are made of cellulose nitrate, a material which assures effective retention with high flow rates and optimum colony growth. The printed grid with a size of 3.1×3.1 mm makes the counting easier, especially for higher bacteria counts and for microcolonies, but does not influence the growth. The various filter colors allow the best contrast to the colonies and particles.

High Flow Membranes

The standard membrane filter for microbiological analysis is an 0.45 µm filter. One special variant is the High Flow membrane. It provides 30% higher flow rates in comparison to traditional 0.45 µm membranes. The special pore structure of the new 0.45 µm HighFlow membrane filters allows shorter filtration times due to higher flow rates and throughputs. Especially E. coli shows best growth promotion on High Flow Membranes. As every Sartorius Stedim Biotech 0.45 µm membrane filter lot, these membranes are also tested and released according to ISO 7704.

Additional Membrane Filters

Cellulose nitrate (cellulose ester) membrane filters, gridded, non-sterile packaged (page 10).

Cellulose nitrate (cellulose ester) and cellulose acetate membrane filters, white, individually, sterile packaged (page 14).

Hydrophobic edge membranes are used mainly in the sterility testing of solutions containing antibiotics (page 16).

Cellulose Nitrate (Cellulose Mixed Ester) Membrane Filters

Gridded, Individually, Sterile Packaged











Applications

Membrane filters for colony counting, particle testing and microscopy

Some of the advantages you will benefit from when using this type of membrane filter:

- Outstanding recovery rates for microorganisms
- 0.45 μm are acc. to ISO 7704
- High Flow membranes available
- Three different colors available
- Certified quality
- Gamma irradiated, 25kGray

Specifications

Design	47 or 50 mm in diameter, white, grey or green and gridded
Growth Promotion Test acc. to ISO 7704	 No enhancement or inhibition by the grid lines No enhancement or inhibition due to chemical extractables No enhancement or inhibition by the sterilization process
Sterility test	Sterile
Thermal resistance	130°C max.
Thickness acc. to DIN 53105	115–145 μm
Chemical compatibility	Aqueous solutions (pH 4-8), hydrocarbons and several other organic solvents. Detailed information in section "Chemical Compatibility" under Cellulose Nitrate type 113 (page 81).

Typical Performance Rates for Various Pore Sizes

Pore size		0.2 μm*	0.45 μm**	0.45 μm High Flow**	0.65 μm
Flow rate for water per cm ² at 1 bar acc. to DIN 58355	in ml/min	20	70	100	130
Coliform retention	in %	100	100	100	n. a.
Recovery rate lot-released acc. to ISO 7704	in %	≥ 90	≥ 90	≥ 90	≥ 90

- *) Pore size determined by quantitative retention of *Brevundimonas diminuta* in accordance with the ASTM Document F 838-83 (1993) Standard test method for determining bacterial retention of membrane filters utilized for liquid filtration.
- **) Pore size determined by quantitative retention of Serratia marcescens in accordance with the Standard Methods of Water and Waste Water

Ordering Information

White Membrane with Black Grid, for Detection of Bacteria with Dyed Media, Particle Count & Microscopy, Type 114, Individually, Sterile Packaged

Pore Size	Diameter	Pack Size	Order No.
0.2 μm	47 mm	100	1140747ACN
•	47 mm	1,000	1140747ACR
	50 mm	100	1140750ACN
	50 mm	1,000	1140750ACR
0.45 μm	47 mm	100	1140647ACN
•	47 mm	1,000	1140647ACR
	50 mm	100	1140650ACN
	50 mm	1,000	1140650ACR
0.45 μm High Flow*	47 mm	100	114H647ACN
. 3	47 mm	1,000	114H647ACR
	50 mm	100	114H650ACN
	50 mm	1,000	114H650ACR
0.65 μm	47 mm	100	1140547ACN
•	50 mm	100	1140550ACN
0.8 μm	47 mm	100	1140447ACN
•	47 mm	1,000	1140447ACR
	50 mm	100	1140450ACN
1.2 μm	47 mm	100	1140347ACN
•	47 mm	1,000	1140347ACR
	50 mm	100	1140350ACN
	50 mm	1,000	1140350ACR
		.,,,,,	// //

White Membrane with Green Grid, for Detection of Bacteria with Dyed Media, Particle Count and Microscopy, Type 139, Individually, Sterile Packaged

		· · · · · · · /· ·	· · · · · · · · · · · · · · · · · ·
0.45 μm	47 mm	100	1390647ACN
	47 mm	1,000	1390647ACR
	50 mm	100	1390650ACN
	50 mm	1,000	1390650ACR
0.45 μm High Flow*	47 mm	100	139H647ACN
	47 mm	1,000	139H647ACR
	50 mm	100	139H650ACN
0.65 μm	47 mm	100	1390547ACN
1.2 μm	47 mm	100	1390347ACN

Green Membrane with Dark-Green Grid, Providing Optimal Contrast to Light-Colored or Transparent Bacteria Colonies, Type 138, Individually, Sterile Packaged

0.45 μm	47 mm	100	1380647ACN
•	47 mm	1,000	1380647ACR
	50 mm	100	1380650ACN
	50 mm	1.000	1380650ACR

Gray Membrane (After Wetting, Black) with White Grid, for Detection of Yeasts and Molds, Particle Count and Microscopy, Type 130, Individually, Sterile Packaged

		• • • •	
0.45 μm	47 mm	100	1300647ACN
•	47 mm	1,000	1300647ACR
	50 mm	100	1300650ACN
	50 mm	1,000	1300650ACR
0.65 μm	47 mm	100	1300547ACN
•	50 mm	100	1300550ACN
	50 mm	1,000	1300550ACR
0.8 μm	47 mm	100	1300447ACN
'	47 mm	1,000	1300447ACR
	50 mm	100	1300450ACN

Cellulose Nitrate (Cellulose Mixed Ester) Membrane Filters

Gridded, Non-Sterile Packaged



Applications

Membrane filters for colony counting, particle testing and microscopy

Some of the advantages you will benefit from when using this type of membrane filter:

- Outstanding recovery rates for microorganisms
- 0.45 μm are acc. to ISO 7704
- Three different colors available



Design	25, 47 or 50 mm in diameter, white, grey or green and gridded
Growth Promotion Test acc. to ISO 7704	 No enhancement or inhibition by the grid lines No enhancement or inhibition due to chemical extractables
Thermal resistance	130°C max.
Thickness acc. to DIN 53105	115–145 μm
Chemical compatibility	Aqueous solutions (pH 4-8), hydrocarbons and several other organic solvents. Detailed information in section "Chemical Compatibility" under Cellulose Nitrate type 113 (page 81).



Typical Performance Rates for Various Pore Sizes

Pore size		0.2 μm*	0.45 μm**	0.65 μm
Flow rate for water per cm ² at 1 bar acc. to DIN 58355	in ml/min	20	70	130
Coliform retention	in %	100	100	n. a.
Recovery rate lot-released acc. to ISO 7704	in %	≥ 90	≥ 90	≥ 90



- *) Pore size determined by quantitative retention of *Brevundimonas diminuta* in accordance with the ASTM Document F 838-83 (1993) Standard test method for determining bacterial retention of membrane filters utilized for liquid filtration.
- **) Pore size determined by quantitative retention of *Serratia marcescens* in accordance with the Standard Methods of Water and Waste Water



Ordering Information

White Membrane with Black Grid, for Detection of Bacteria with Dyed Media, Particle Count & Microscopy, Type 114, Non-Sterile

Pore Size	Diameter	Pack Size	Order No.
0.2 μm	25 mm	100	1140725N
	47 mm	100	1140747N
	47 mm	1,000	1140747R
	50 mm	100	1140750N
0.45 μm	25 mm	100	1140625N
	47 mm	100	1140647N
	47 mm	1,000	1140647R
	50 mm	100	1140650N
	50 mm	1,000	1140650R
0.65 μm	47 mm	100	1140547N
0.8 μm	25 mm	100	1140425N
·	47 mm	100	1140447N
	50 mm	100	1140450N
1.2 μm	25 mm	100	1140325N
•	47 mm	100	1140347N
	50 mm	100	1140350N

White Membrane with Green Grid, for Detection of Bacteria with Dyed Media, Particle Count and Microscopy, Type 139, Non-Sterile

0.45 μm	47 mm	100	1390647N
	47 mm	1,000	1390647R
	50 mm	100	1390650N
	50 mm	1,000	1390650R

Green Membrane with Dark-Green Grid, Providing Optimal Contrast to Light-Colored or Transparent Bacteria Colonies, Type 138, Non-Sterile

0.45 μm	47 mm	100	1380647N
	47 mm	1,000	1380647R
	50 mm	100	1380650N
	50 mm	1,000	1380650R

Gray Membrane (After Wetting, Black) with White Grid, for Detection of Yeasts and Molds, Particle Count and Microscopy, Type 130, Non-Sterile

0.45 μm	25 mm	100	1300625N
	47 mm	100	1300647N
	47 mm	1,000	1300647R
	50 mm	100	1300650N
0.65 μm	47 mm	100	1300547N
	50 mm	100	1300550N
0.8 μm	47 mm	100	1300447N
	50 mm	100	1300450N

Microsart® e.motion Membrane Filters



The membrane filter band specially designed for the Microsart® e.motion can be conveniently inserted, and changed easily and rapidly as needed, even without having to completely use up a complete package quantity. Each box contains 100 membrane filters individually sealed on a special pleated band, and is designed so that it is easy to open and seal for storage. Microsart® e.motion – reliable help in your lab.

Some of the advantages you will benefit from when using the Microsart® e.motion membrane filters:

- Outstanding recovery rates for microorganisms
- 0.45 μm are acc. to ISO 7704
- Multi-fit: Fits into various dispensers
- Protective paper-free
- Packaged on a special pleated band
- Product data are printed on
- High Flow membranes available
- Gamma irradiated, 25kGray

Specifications

Please refer to the membrane type: Cellulose nitrate (cellulose ester), gridded, individually, sterile packaged.

Ordering Information

Order Numbers for Microsart * e.motion Membrane Filters Diameter 47 mm or 50 mm, in Pack of 3×100 Membranes, Individually, Sterile Packaged, Without Protective Paper

Membrane Filter Color Grid Color	Pack Size	Order No.
White black	0.2 μm	11407Z-47SCM
White black	0.2 μm	11407Z-50SCM
White black	0.45 μm High Flow	114H6Z-47SCM
White black	0.45 μm High Flow	114H6Z-50SCM
White black	0.45 μm	11406Z-47SCM
White black	0.45 μm	11406Z-50SCM
White black	0.8 μm	11404Z-47SCM
White black	1.2 μm	11403Z-47SCM
White black	1.2 μm	11403Z-50SCM
White black	3 μm	11402Z-47SCM
White green	0.45 μm High Flow	139H6Z-47SCM
White green	0.45 μm	13906Z-47SCM
White green	0.45 μm	13906Z-50SCM
Green dark green	0.45 μm	13806Z-47SCM
Green dark green	0.45 μm	13806Z-50SCM
Gray* white	0.45 μm High Flow	130H6Z-50SCM
Gray* white	0.45 μm	13006Z-47SCM
Gray* white	0.45 μm	13006Z-50SCM
Gray* white	0.65 μm	13005Z-47SCM
Gray* white	0.65 μm	13005Z-50SCM
Gray* white	0.8 μm	13004Z-47SCM
Gray* white	0.8 μm	13004Z-50SCM

^{*} Gray membranes after wetting black

Microsart® e.motion Membrane Filters are also available together with Nutrient Pads (page 18).

Microsart® e.motion Dispenser



Fully automated membrane filter dispenser for individually sterile cellulose nitrate filter discs.

The membrane filters are automatically removed from their sterile package - either in a touch-free mode via an optical sensor or at the touch of a button. A pedal switch can be optionally connected to the dispenser. Thanks to their motorized traction roller, each filter is quickly and reliably dispensed. Membranes that accidentally slide out of their packaging or that even get damaged in the process are now problems of the past.

The controller specially developed for the Microsart® e.motion prevents unwanted dispensing of several membrane filters at a time - it's simple, "fail-safe," and fast.

The clear, compact design of the dispenser allows quick and easy cleaning. The Microsart® e.motion has an interface port available so that other sensor systems can be connected to control the dispenser.

The dispenser's low weight makes it easy to transport. Both its functions and design are ideal, giving you the versatility and flexibility you need in your lab.

Applications

Membrane Filters

Membrane filters for colony counting, particle testing and microscopy

Some of the advantages you will benefit from when using the Microsart® e.motion dispenser:

- Fully automated membrane filter dispenser
- Works hands-free by an optical sensor
- Works by touch button
- Compact design
- Rapid and reliable transport due to sprocket feed roll technology
- Easy insertion of the filter band
- Easy-to-clean

Specifications


Dimensions (L×H×W) in mm	204×213×165
Weight	2.9 kg
Operating voltage	110 V/230 V optional
Frequency	50-60 Hz
Max. power	Consumption 10 W
Dispensing speed	0.5 sec
Dispenser delay	5 sec
Certificates	CE Mark and EMC Directive, European Standards EN 50081-1 and -2, EN 50082-1 and -2, EN 61010

Ordering Information

Description	Order No. 16712	
Microsart [®] e.motion dispenser,		
fully automated membrane filter dispenser.		
Foot switch for Microsart® e.motion dispenser	1ZE0028	

Cellulose Nitrate and Cellulose Acetate Membrane Filters

White, Individually, Sterile Packaged



Sterile, individually packed filters have long become standard for routine microbiological quality control because of the user benefits they offer. They are pre-sterilized and ready-to-use and save preparatory time. As they are individually packed, they avoid the possibility of contaminating remaining filters in opened packs and conform with GLP, having filter identification and lot number printed on each individual envelope.

Materials

The membranes are made of even cellulose nitrate (cellulose ester), a material which assures effective retention with high flow rates and optimum colony growth or cellulose acetate, a material which combines high flow rates and thermal stability with very low adsorption characteristics.

Additional Applications

11301, a white CN membrane filter with a pore size of 8 μ m is used as a prefilter in a special prefilter attachment (16807) for bacteriological analyses. It retains the coarse suspended particles, whereas it allows microorganisms to pass through. These microbes are trapped on the surface of the underlying bacteria-retentive membrane filter (e. g. 0.45 μ m).

11107, a white CA membrane filter with a pore size of 0.2 μ m is the filter of choice for sterile filtration, such as nutrient media, buffer and sera. This membrane is validated by the Bacteria Challenge Test.

Applications

Membrane filters for colony counting, sterility testing, particle testing and microscopy

Some of the advantages you will benefit from when using this type of membrane filter:

- Outstanding recovery rates for microorganisms
- Defined particle retention
- 0.45 μm are acc. to ISO 7704
- 0.2 μm are validated by BCT
- Certified quality
- Gamma-irradiated, 25kGray

Specifications

Design	25, 47 or 50 mm in diameter, white		
Growth Promotion Test acc. to ISO 7704	No enhancement or inhibition by the sterilization processNo enhancement or inhibition due to chemical extractables		
Sterility test	Sterile		
Thermal resistance	CN: 130°C max. CA: 180°C max.		
Thickness acc. to DIN 53105	CN: 115–145 μm CA: 120 μm (average value)		
Chemical compatibility	Aqueous solutions (pH 4–8), hydrocarbons and several other organic solvents. Detailed information in section "Chemical Compatibility" under Cellulose Nitrate type 113 and Cellulose Acetate type 111 (page 81).		

Ordering Information

Cellulose Nitrate Membrane Filters, White, for Colony Counting, Sterility Testing, Particle Count & Microscopy, Type 113, Individually, Sterile Packaged

Pore Size	Diameter	Pack Size	Order No.
0.45 μm	25 mm	100	1130625ACN
	47 mm	100	1130647ACN
	50 mm	100	1130650ACN
0.65 μm	47 mm	100	1130547ACN
	50 mm	100	1130550ACN
0.8 μm	47 mm	100	1130447ACN
·	50 mm	100	1130450ACN
1.2 μm	47 mm	100	1130347ACN
·	50 mm	100	1130350ACN
3 μm	47 mm	100	1130247ACN
•	50 mm	100	1130250ACN
8 μm	47 mm	100	1130147ACN
•	50 mm	100	1130150ACN


Cellulose Acetate* Membrane Filters, White, for Colony Counting, Sterility Testing, Particle Count & Microscopy, Type 111, Individually, Sterile Packaged

0.2 μm	47 mm	100	1110747ACN
	50 mm	100	1110750ACN
0.45 μm	47 mm	100	1110647ACN
	50 mm	100	1110650ACN

^{*} If cellulose nitrate is not compatible

Hydrophobic Edged Membrane Filters

Cellulose Nitrate (Cellulose Mixed Ester), Cellulose Acetate and Regenerated Cellulose Individually, Sterile Packaged & Non-Sterile





Hydrophobic edge membranes are used mainly for colony counting and sterility testing of solutions containing substances with antibiotic characteristics. The hydrophobic edge avoids the penetration of any growth-inhibitory substance into the membrane clamp zone wherefrom it could not be rinsed out and the substance could inhibit microbial growth during incubation.

Materials

The membranes are available in three different materials:

- Cellulose nitrate (cellulose ester), a material which assures effective retention with high flow rates and optimum colony growth
- Cellulose acetate, a material which combines high flow rates and thermal stability with very low adsorption characteristics
- Regenerated cellulose, a material which combines excellent chemical resistance and thermal stability with very low adsorption characteristics.

Applications

Membrane filters for colony counting and sterility testing

Some of the advantages you will benefit from when using this type of membrane filter:

- Outstanding retention rates for microorganisms
- 0.45 μm are acc. to ISO 7704
- 0.2 µm are validated by BCT
- Certified quality

Specifications

Design	25, 47 or 50 mm in diameter, white or white with black grid	
Growth Promotion Test acc. to ISO 7704	 No enhancement or inhibition by the grid lines No enhancement or inhibition due to chemical extractables No enhancement or inhibition by the sterilization process 	
Sterility test	Sterile	
Thermal resistance	CN: 130°C max. CA and RC: 180°C max.	
Thickness acc. to DIN 53105	CN: 115–145 μm CA: 120 μm (average value) RC: 160–200 μm	
Chemical compatibility	Aqueous solutions (pH 4–8), hydrocarbons and several other organic solvents, RC is resistant to almost all solvents and is compatible in a pH-range of 3–12. Detailed information in section "Chemical Compatibility" under Cellulose Nitrate type 113, page 81, Cellulose Acetate type 111 and Regenerated Cellulose type 184.	

Ordering Information

Cellulose Nitrate Membrane Filters, White with Black Grid, for Colony Counting & Sterility Testing, Type 131, Pack Size 100

Pore Size	Diameter	Hydrophobic Edge	Packaged	Order No.
0.2 μm	47 mm	3 mm	Individually,	1310747ACN
	50 mm	3 mm	sterile packaged	1310750ACN
0.2 μm	25 mm	3 mm	Non-sterile	1310725N
	47 mm	3 mm		1310747N
	47 mm	6 mm		1310747HCN
	50 mm	3 mm		1310750N
0.45 μm	47 mm	3 mm	Individually,	1310647ACN
	47 mm	6 mm	sterile packaged	1310647HEN
	50 mm	3 mm	. 5	1310650ACN
0.45 μm	25 mm	3 mm	Non-sterile	1310625N
	47 mm	3 mm		1310647N
	47 mm	6 mm		1310647HCN
	50 mm	3 mm		1310650N
8 μm	47 mm	3 mm	Non-sterile	1310147N
•	50 mm	3 mm		1310150N

Cellulose Nitrate Membrane Filters, White, for Colony Counting & Sterility Testing, Type 131, Pack Size 100

8 μm 50 mm 3 mm Non-sterile 13101--50----AHN

Cellulose Acetate* Membrane Filters, White with Black Grid, for Colony Counting & Sterility Testing, Type 135, Pack Size 100

0.2 μm	47 mm	3 mm	Individually, sterile packaged	1350747ACN
0.2 μm	47 mm	3 mm	Non-sterile	1350747N
0.45 μm	47 mm 50 mm	3 mm 3 mm	Individually, sterile packaged	1350647ACN 1350650ACN
0.45 μm	47 mm 47 mm	3 mm 6 mm	Non-sterile	1350647N 1350647HCN

Cellulose Acetate* Membrane Filters, White with Black Grid, for Colony Counting & Sterility Testing, Type 135, Pack Size 100 Packaged of 10 Discs per Sleeve

0.45 μm 47 mm 3 mm Sterile 13506--47----ALS

Regenerated Cellulose* Membrane Filters, White, for Colony Counting & Sterility Testing, Type 184, Pack Size 100

0.45 μm	47 mm	3 mm	Individually,	1840647ACN
	47 mm	4 mm	sterile packaged	1840647HDN

^{*} If cellulose nitrate is not compatible


Nutrient Pad Sets

Dehydrated Media Pads in Petri Dishes, with Matching Membrane Filters for Economical, Time-Saving Microbiological Quality Control









Sartorius Stedim Biotech Nutrient Pad Sets have been used successfully in the membrane filter method for 30 years. Practical and easy to handle, they reduce labor and simplify many microbiological testing procedures.

Nutrient pads are sterile, dehydrated culture media. Once they are moistened with 3.0–3.5 ml of sterile and demineralized (or distilled) water they are ready to use immediately.

Ready-to-Use up to 24 Months

The standard NPS box contains 100 sterile nutrient pads, each of which is individually inserted in a petri dish and sterilized. Ten each of these petri dishes are sealed in an aluminum bag. This special packaging in bags protects the sensitive formula constituents of the nutrient pads during transport and storage from fluctuations in humidity and temperature. As a result, it quarantees the high quality of our NPS throughout their entire shelf life up to 24 months. This makes the Sartorius Stedim Biotech Nutrient Pads Sets unique: No other readyto-use culture media around the globe assures such consistently high quality and reproducible results up to 24 months.

Compliance with International Standards

Currently, Sartorius Stedim Biotech offers more than 30 different Nutrient Pad Set types to meet the diverse objectives of microbiological analysis. Aside from the European drinking water directive, they comply with other international regulations and recommendations: international pharmacopoeias, DIN and ISO standards, the American Standards for Water and Foods, mineral water regulations, brewery guidelines, such as MEBAC or EBC, and recommendations of the food industry, such as LMBG, NCA and ICUMSA, etc.

Inclusive Membranes

All Nutrient Pad Set types are supplied with the appropriate membrane filters, which are also pre-sterilized and individually packaged. Microsart® e.motion Membrane Filters are specially designed for the Microsart® e.motion Dispenser and can be conveniently inserted. The membrane filters then are automatically removed from their sterile package – either in a touch-free mode via an optical sensor or at the touch of a button. All membrane filters tailored to meet the special requirements of microbial detection are available with 47 mm or 50 mm diameters.

Benefits for the User

Economy

No time-consuming and labor-intensive preparation of the nutrient media (sterilization, cleaning, etc.).

Easy Handling

Nutrient Pad Sets can also be used in laboratories without comprehensive microbiological equipment.

Consistently Quality

During the production, each nutrient pad set batch is compared with the corresponding agar medium, in order to guarantee consistently quality and reproducible results.

Trouble-Free Storage

Nutrient Pad Sets can be stored at room temperature in a warehouse, up to 24 months.

Ordering Information

Nutrient Pad Sets for Total Colony Counting,

individually, sterile packaged in petri dishes, 100 per box, with 100 individually, sterile packaged 47 mm membrane filters (order no. -RDN = Microsart[®] e.motion Membranes)

Determination of NPS Type (Filter Type) ¹		Order No.2
Total count	Caso (1)	1406347N
Total count	R2A (1)	1408447RDN
Total count	R2A (1)	1408447N
Total count	Standard TTC (1)	1405547RDN
Total count	Standard TTC (1)	1405547N
Total count	Standard TTC I mod. (1)	1408547N
Total count	Standard (1)	1406447N
Total count	TGE Tryptone Glucose Extract (1)	1407647RDN
Total count	TGE Tryptone Glucose Extract (1)	1407647N
Total count	Yeast Extract (1)	1409047N

Nutrient Pad Sets for E. coli, Coliforms and Enterobacteria,

individually, sterile packaged in petri dishes, 100 per box, with 100 individually, sterile packaged 47 mm membrane filters (order no. -RDN = Microsart® e.motion Membranes)

E. coli and coliforms	Chromocult (7)	1408747RDN
E. coli and coliforms	Chromocult (7)	1408747N
E. coli	ECD (2)	1408247N
E. coli and coliforms	Endo (9)	1405347RDN
E. coli and coliforms	Endo (9)	1405347N
Enterobacteria, E. coli	MacConkey (2)	1409747N
E. coli and coliforms	m FC (2)	1406847N
E. coli and coliforms	m FC in closed petri dishes (2)	1406850PDN
E. coli and coliforms	Teepol Lauryl Sulphate (2)	1406747RDN
E. coli and coliforms	Teepol Lauryl Sulphate (2)	1406747N
E. coli and coliforms	Tergitol TTC (2)	1405647RDN
E. coli and coliforms	Tergitol TTC (2)	1405647N

Nutrient Pad Sets for Other Faecal Bacteria,

individually, sterile packaged in petri dishes, 100 per box, with 100 individually, sterile packaged 47 mm membrane filters (order no. -RDN = Microsart[®] e.motion Membranes)

Enterococci	Azide KF Strep (1)	1405147RDN
Enterococci	Azide KF Strep (1)	1405147N
Salmonellae	Bismuth Sulfite (1)	1405747N

Nutrient Pad Sets for Non-Faecal, Pathogenic Bacteria,

individually, sterile packaged in petri dishes, 100 per box, with 100 individually, sterile packaged 47 mm membrane filters (order no. -RDN = Microsart[®] e.motion Membranes)

Pseudomonas aeruginosa	Cetrimide (2)	1407547RDN
Pseudomonas aeruginosa	Cetrimide (2)	1407547N
Staphylococci, Staph. aureus	Chapman (2)	1407447N

Nutrient Pad Sets for Yeasts and Molds,

individually, sterile packaged in petri dishes, 100 per box, with 100 individually, sterile packaged 47 mm membrane filters (order no. -RDN = Microsart® e.motion Membranes)

Determination of	NPS Type (Filter Type) ¹	Order No.2
Wild yeasts	Lysine (3)	1406147N
Yeasts and molds	Malt Extract (8)	1408647CCN
Yeasts and molds	Malt Extract (6)	1408647N
Yeasts and molds	Sabouraud (10)	1406947N
Yeasts and molds	Schaufus Pottinger m green yeast and mold (4)	1407047N
Yeasts and molds	Schaufus Pottinger m green yeast and mold (5)	1407247N
Yeasts and molds	Schaufus Pottinger m green yeast and mold (6)	1408047RDN
Yeasts and molds	Schaufus Pottinger m green yeast and mold (6)	1408047N
Yeasts and molds	Schaufus Pottinger m green yeast and mold (3)	1408347N
Yeasts and molds	Schaufus Pottinger m green yeast and mold (8)	1409147RDN
Yeasts and molds	Schaufus Pottinger m green yeast and mold (8)	1409147N
Yeasts and molds and bacteria	Wallerstein Nutrient WL Nutrient (2)	1408947N
Yeasts and molds	Wort (3)	1405847RDN
Yeasts and molds	Wort (3)	1405847N
Yeasts and molds	Wort (8)	1409247RDN

Nutrient Pad Sets for Product-Spoiling Microorganisms,

individually, sterile packaged in petri dishes, 100 per box, with 100 individually, sterile packaged 47 mm membrane filters (order no. -RDN = Microsart® e.motion Membranes)

packagea +7 mm memorane meers	(order no. non-incressive e	inotion wichioraries)
Thermophilic spore formers and mesophilic bacteria	Glucose Tryptone (2)	1406647N
Leuconostoc oenos and other wine-spoiling organ.	Jus de Tomate Tomato Juice (1)	1407947N
Lactobacilli and other soft drink-spoiling microorganisms	MRS (1)	1407747N
Acid-tolerant microorganisms	Orange Serum pH 5.5 (1)	1406247RDN
Acid-tolerant microorganisms	Orange Serum pH 5.5 (1)	1406247N
Acid-tolerant microorganisms	Orange Serum pH 3.2 (6)	1409647RDN
Acid-tolerant microorganisms	Orange Serum pH 3.2 (6)	1409647N
Lactobacilli and Pediococci and other beer-spoiling microorganism	VLB-S7-S (2) s	1405947N
Mesophilic slime-forming bacteria esp. Leu. mesenteroides	Weman (1)	1406547N

Nutrient Pad Sets Starter Kit,


individually, sterile packaged in petri dishes, 100 per box, with 100 individually, sterile packaged 47 mm membrane filters

Determination of	NPS Type (Filter Type) ¹	Order No. ²
E. coli and coliforms, total count,	Mixed types: Endo, Standard,	1409547N
yeasts and molds	Wort (1, 2, 3)	

Special brochure available on request f.o.c. Order no. SM-4017-e.

- 1) The membrane filters are selected for optimum growth, together with the corresponding nutrient media. The supplied membrane filter type is listed within brackets:
 - (1) = Green with dark-green grid, 0.45 μ m pore size
 - (2) = White with green grid, 0.45 μm pore size
 - (3) = Gray (after wetting black) with white grid, 0.65 μ m pore size
 - (4) = White with green grid, 0.65 μm pore size
 - (5) = White with green grid, 1.2 μm pore size
 - (6) = Gray (after wetting black) with white grid, 0.8 μ m pore size
 - (7) = White with black grid, 0.45 μm pore size
 - (8) = Gray (after wetting black) with white grid, 0.45 μ m pore size
 - (9) = White with green grid, 0.45 μm pore size, High Flow (ideal for E.coli)
 - (10) = Gray (after wetting black) with white grid, 0.45 μm pore size, High Flow
- 2) Diameter of the membrane filter, 47 mm. Order number for Nutrient Pad Set with 50 mm membrane filter as above, but --47----N replaced by --50----N. Most of the NPS types are also available with Microsart® e.motion Membrane Filters: Order number as above, but ---N replaced by -RDN.

Other NPS types and NPS with Microsart® e.motion Membrane Filters on request.



Nutrient Pad Set Poster

The photo shows a poster, original size 70 cm×50 cm, with growth patterns and typical applications for the Nutrient Pad Sets, described on the previous page. On request, you can obtain this poster free of charge. Order no. SM-0001-e.

Culture Media in Bottles and Tubes

Absorbent Pads and Petri Dishes







The traditional culture media for microorganisms is agar media. This can be used for the membrane filtration method or for direct incubation. There are two different forms available: Agar media in tubes are for pouring agar plates. The content of one tube is sufficient for two 90 mm or three 60 mm petri dishes. Agar media in bottles are the cost-effective alternative for casting plates.


Liquid Broth Media

Liquid culture media broth for direct incubation or for wetting an absorbent pad before a membrane filter is placed on it. They are available in tubes and in bottles.

Absorbent Pads

Sartorius Stedim Biotech 1.4 mm thick absorbent pads are wetted with the appropriate liquid culture medium before a membrane filter is placed on them. They come pre-sterilized in plastic magazines, which fit onto the Sartorius Stedim Biotech manual dispensing device. The absorbent pads are available in two diameters:

- 47 mm with approx. 3 ml absorption capacity and
- 50 mm with approx. 3.5 ml absorption capacity.





Agar Media in 250 ml Bottles, 4 Bottles per Box

Determination of	Agar Type	Order No.
Total count	Nutrient	14144A
Yeasts and molds	Wort	14157A
Wild yeasts	Lysine	14143A
Lactobacilli and Pediococci and other beer-spoiling organisms	VLB-S7-S	14148A



Agar Media in 20 ml Tubes, 50 Tubes per Box

Determination of	Agar Type	Order No.
Total count	Nutrient	14137K
Total count	Standard	14131K
Yeasts and molds	Wort	14138K
Acid-tolerant microorganisms	Orange serum	14130K
Leuconostoc oenos and other wine-spoiling organ.	Jus de tomate (tomato juice)	14140K

Lactose Broth Media, Bottled Concentrate, for Drinking Water Analysis

Concentration Factor	Packaging	Order No.
Two times concentrated	4 bottles à 100 ml	14155A

Broth Media in 20 ml Tubes, 50 Tubes per Box

Determination of	Broth Type	Order No.
Lactobacilli and Pediococci and	VLB-S7-S	14127K
other beer-spoiling organisms		

Absorbent Pads, 47 mm, Sterile Packaged in 10 Magazines, Each with 100 Pads

Membrane Filters

Description	Packaging	Order No.
Absorbent Pads, 10×100 pads	1,000 per box, incl. one dispenser	1541047ALR
Absorbent Pad Set, 10×100 pads plus 1,000 membrane filters	1,000 per box, incl. two dispensers	1390647APR
(0.45 μm, white green)		

Absorbent Pads, 47 mm, Sterile Packaged of 10 Discs per Sleeve

Description	Packaging	Order No.
Absorbent Pad Set, 10×10 pads in sleeves plus 100 membrane filters (0.2 µm, white black)	100 per box	1370747ALN
Absorbent Pad Set, 10 × 10 pads in sleeves plus 100 membrane filters (0.45 μm, white black)	100 per box	1370647ALN

Absorbent Pads, 50 mm, Sterile-Packaged in 10 Magazines, Each with 100 Pads

Description	Packaging	Order No.
Absorbent Pads, 10×100 pads	1,000 per box,	1541050ALR
	incl. one dispenser	

Absorbent Pads, 50 mm, Sterile-Packaged in Petri Dishes

Description	Packaging	Order No.
Absorbent Pad Set, 100 pads in petri dishes, sterile packaged	100 per box	1540050N
Absorbent Pad Set, 100 pads in petri dishes plus 100 membrane filters	100 per box	1540050FRN
(0.45 μm, green dark green)		

Disposable Petri Dishes, Auto-Sterile, 100 per Box

Diameter	Order No.
60 mm	1431160N
90 mm	1431190N

Biosart® 100 Monitors



The membrane filtration method is the suitable technique for microbiological analysis of pharmaceuticals, water, cosmetics, foods and beverages. The use of ready-to-use disposable units is optimal for these applications.

Biosart® 100 Monitors

Biosart® 100 Monitors have been specifically designed for the detection and enumeration of microorganisms in pharmaceuticals, cosmetics, food, beverages, water and other liquids. These sterile disposables with an incorporated membrane filter and cellulose pad are ready to use. After filtration, just remove the 100 ml funnel to convert the Monitor into a petri dish eliminating the need for membrane manipulation. Culture media for wetting the pad are available in individually sterilized, convenient plastic ampoules. Biosart® 100 Monitors are readyto-use filter units designed to be placed onto the bases of a vacuum manifold, eliminating the cleaning and sterilization required of reusable funnels.

Compliance with International Standards

The membrane filter method is worldwide accepted and the preferred method of choice for the analysis of microbial contamination in liquid samples. Biosart® 100 Monitors and Media are in compliance with the membrane filtration procedures referenced in the:

- European drinking water directive (Council Directive 98/83/EC on the quality of water)
- Standard Methods for the Examination of Water and Waste Water, 20th edition
- U.S. Environmental Protection Agency, 600/8-78-017.

- International Standard's microbiological methods, such as ISO 7704, ISO 9308-1, DIN EN ISO 16266, ISO 8199
- WHO Guidelines for Drinking Water Quality, 1997
- International Pharmacopoeia, such as the current editions of the USP and EP

High Flow Membranes

Biosart® 100 Monitors are also available with the new 0.45 μ m High Flow membranes. The special pore structure allows shorter filtration times due to 30% higher flow rates. Especially E. coli shows best growth promotion on High Flow Membranes.

Applications

Colony counting, particle testing and microscopy

Some of the advantages you will benefit from when using Biosart® 100 Monitors:

Superior Performance

- High flow rate
- High total throughput

Safe & Reliable

- Sterile or individually, sterile packaged
- Consistently recovery
- Membranes meet ISO 7704
- Membranes available in various colors
- Without any hydrophobic adhesive areas

Economical

- Ready to connect and easy to use
- Minimal amount of equipment needed

Specifications

Housing	Polystyrene	
Membrane filter	Cellulose nitrate (cellulose ester): choice of white, green or grey, with grid; Regenerated cellulose: white; membranes removable for filing	
Plug and adapter	Polyethylene	
Pad	Cellulose	
Capacity	100 ml, 10 ml graduations	
Pore size	0.2 μm, 0.45 μm or 0.8 μm	
Filter diameter	47 mm	
Filtration area	14.5 cm ²	
Max. operating pressure	Vacuum only	
Outlet	6.5×1.5 mm	
Lot certificates	Recovery rate, sterility and specifications	

Ordering Information

Biosart® 100 Monitors, 100 ml, 47 mm, Individually Packaged, Sterile, 48 Units

Pore Size	Membrane Filter* Color Grid Color	Order No.
0.2 μm	CN white black	16401-47-07ACK
0.45 μm	CN white black	16401-47-06ACK
0.45 μm	CN green dark green	16402-47-06ACK
0.45 μm	CN gray white**	16403-47-06ACK

Biosart® 100 Monitors, 100 ml, 47 mm, Packaged on Trays, Sterile, 48 Units

0.2 μm	CN white black	16401-47-07K
0.45 μm High Flow	CN white black	16401-47-H6K
0.45 μm	CN white black	16401-47-06K
0.45 μm	CN green dark green	16402-47-06K
0.45 μm	CN gray white**	16403-47-06K
0.8 μm	CN gray white**	16403-47-04K
0.45 μm	RC white	16404-47-06K

Biosart® 100 Monitors, 100 ml, 47 mm, Sterile, 48 Units

Pore Size	Membrane Filter* Color Grid Color	Order No.
0.45 μm High Flow	CN white black	16401-47-H6-VK
0.45 μm	CN white black	16401-47-06-VK
0.45 μm	CN gray white**	16403-47-06-VK
0.8 μm	CN gray white**	16403-47-04-VK

Biosart® 100 Monitors, 100 ml, 47 mm, Sterile, 48 Units, Membrane Fixed available only in the U.S. and Canada

0.45 μm High Flow	CN white black	16401-47-H6-VWMK
0.45 μm	CN white black	16401-47-06-VWMK
0.45 μm High Flow	CN gray white**	16403-47-H6-VWMK
0.45 μm	CN gray white**	16403-47-06-VWMK

^{*} CN = Cellulose Nitrate (Cellulose ester) RC = Regenerated Cellulose
** Gray membranes after wetting black

Biosart® 100 Monitor Adapters and Membrane Lifter

Description	Adaptation	Order No.
Biosart [®] 100 Adapter, polypropylene and silicone O-ring	Biosart [®] 100 Monitor onto Sartorius Stedim Biotech stainless steel base 1ZU0002 Microsart [®] Base 47 mm (stainless steel base for Combisart [®] and Microsart [®] Combi.jet)	16424
Biosart® 100 Adapter, silicone	Biosart [®] 100 Monitor onto Sartorius Stedim Biotech stainless steel frits e.g. 16840 (Combisart [®] single base, 50 mm) or onto 16841 (individual base)	16414
Biosart® 100 Adapter, polypropylene	Biosart® 100 Monitor onto 50 mm supports	16415
Biosart® 100 Adapter, polypropylene	Biosart® 100 Monitor onto 56 mm supports and vacuum pumps	16416
Biosart® 100 Membrane Lifter, ABS	For easy transfer of the membrane onto agar	16417

Biosart® 100 Nutrient Media



Each box of Biosart® 100 Nutrient Media contains 50 ampoules with sterile media, each with 2.5 ml and a lot certificate. If stored under proper conditions (+4°C), the culture media have a shelf life of 12 month (except for Endo, KF Strep, Lauryl Sulfate and Tergitol which have a 9-month shelf life). Biosart® 100 Nutrient Media comply with international regulations and recommendations: International pharmacopoeias, DIN and ISO standards, the American Standards for Water and Foods, mineral water regulations, guidelines of the food and beverage industries.

Within the scope of the quality assurance procedure and the stringent quality control standards every batch has passed Sartorius Stedim Biotech in-house tests of growth promotion, sterility, physical and technical parameters have been passed successfully.

Biosart® 100 Nutrient Media are convenient in use and eliminating the handling of glass ampoules.

Application

Colony counting

Some of the advantages you will benefit from when using Biosart® 100 Media:

Safe & Reliable

- Pre-sterilized media
- Certificate of Quality for every batch
- In compliance with international standards
- Consistently recovery

Economical

- Ready-to-use
- Long shelf life

Ordering Information

Biosart® 100 Nutrient Media, 2.5 ml, Individually, Sterile-Packaged in Ampoules, 50 Units

Determination of	Media Type	Order No.
Total count	Caso (acc. USP)	16400-02CA-K
Total count	R2A (acc. EP)	16400-02RA-K
Total count	TGE Total Count	16400-02TC-K
Total count	Total Count TTC	16400-02TZ-K
E. coli and coliforms	m Endo	16400-02EN-K
E. coli and coliforms	m FC	16400-02MF-K
E. coli and coliforms	Lauryl Sulfate Teepol	16400-02LS-K
E. coli and coliforms	Tergitol TTC	16400-02TT-K
Enterococci	KF Strep Azide	16400-02KF-K
Pseudomonas aeruginosa	Cetrimide	16400-02CE-K
Yeasts and molds	Sabouraud (acc. USP)	16400-02SB-K
Yeasts and molds	m Green yeast and mold Schaufus Pottinger	16400-02MG-K
Yeasts and molds	m Green yeast and mold selective	16400-02GS-K
Yeasts and molds	Wort	16400-02WZ-K
Yeasts and molds and bacteria	WL Nutrient Wallerstein Nutrient	16400-02WN-K
Bacteria in fermentation processes	WL Differential Wallerstein Differential	16400-02WL-K
Acid-tolerant microorganisms	Orange Serum	16400-02OS-K

Filtration Equipment

- 29 Microsart[®] @filter 100 | Microsart[®] @filter 250
- 32 Microsart® Funnel 100 | Microsart® Funnel 250
- 34 Biosart® 250 Funnels
- 35 Combisart® The Sterile-Vented Filter Station
- 40 Microsart® Combi.jet
- 42 How to Set-up a Vacuum Filtration System
- 45 Traditional Multi-Branch Manifolds & Individual Filter Holders
- 48 Accessories for Vacuum Filter Holders and Manifold Systems
- 50 Electric Vacuum Pumps



Microsart® @filter 100 | Microsart® @filter 250

Sterile Disposable Filter Units for Advanced Colony Counting



The process of producing pharmaceuticals and bringing new drugs to the market is becoming an increasingly costly business. The pharmaceutical and biotech industries are driven by the need to optimize their work flows and increase efficiency without compromising their level of safety. Products and raw materials used in the pharmaceutical or biotech industry require control of microbial levels during processing and handling. Microorganisms in liquids are quantified by the membrane filtration method. Use of this membrane filtration method allows accurate quantification of bacteria, yeasts and molds when low counts in a high sample volume are anticipated. All components of the filtration system must comply with international guidelines, such as USP, EP or ISO standards.

Description

Microsart® @filter 100 and 250 filter units are a ready-to-use combination of funnel, filter base and gridded membrane in one unit. The range of Microsart® @filter types has been tailored to meet individual needs: It is possible to choose between two volume sizes, 100 ml and 250 ml, different pore sizes and different filter colors for contrasting backgrounds during evaluation. The filter units exist as tray versions with lids or are stacked in bags for safe removal using the Microsart® Funnel Dispenser.

Despite the diversity of Microsart® @filters one thing is common: The optimal design.

- Click-Fit fastening allows for easy removal of funnels
- Leaking-free procedure due to innovative Click-Fit and bayonet closures
- Bayonet closure allows for easy mounting and removal of units
- Sterile Filter Base with recesses allows for simple membrane removal
- Innovative geometry of the funnel allows for effective rinsing after filtration (no sample residue is left in the funnel)

They have been specifically developed for the detection and enumeration of microorganisms in pharmaceuticals, biopharmaceuticals and cosmetics.

Microsart® @vance®

The Microsart® product family consists of all the most recent products from SSB for microbiological analysis, which are especially characterized by innovation and clever design.

The Microsart® @filter unit kicks off the new product line Microsart[®] @vance[®]. @vance® stands for even more progress and intelligent design, enhanced safety and thus more reliable results. The products in the Microsart® @vance® line have been specially developed for analyses in the pharmaceutical and biotechnological industry. Following the trend of using single-use products, these products are delivered sterile, ready-to-use and can be disposed of in an environmentally friendly manner. Microsart® @filter not only saves time and labor costs but minimizes the risk of secondary contamination - that's advanced colony counting by Sartorius Stedim Biotech.

Microsart® Funnel Dispenser

The Funnel Dispenser for secure removal of single, sterile Microsart® @filter has proven itself in practice. Even after opening the bag, the remaining funnels are protected from secondary contamination. The Microsart® Funnel Dispenser is made of high-grade stainless steel, the dispenser opening is made of polypropylene and contains a silicone O-ring. All these materials guarantee reliable autoclaving.

Applications

Colony counting and microscopy

Some of the advantages you will benefit from when using Microsart® @filter units:

Safe and Reliable

- Sterile Packaged
 Sterilization at the point of use is not required
- Fully Disposable Base and Funnel
 Preparation-and sterilization-free
 procedure reduces the risk of secondary
 contamination
- Optimized Design and Materials
 No liquid remains after filtration, eliminates the need of rinsing

Easy Handling

- Click-Fit Closure

Fast in routine analysis, eliminates the risk of leakage

Economy

- Adaptable on Combisart®
 Given flexibility, no additional investment required
- Transparent Funnel Material
 Visibility of the complete filtration

Specifications

Materials Funnel: Polypropylene, Base: Polypropylene, Membrane filter: Cellulose Nitrate (C. Ester),		
	Regenerated Cellulose; choice of various colors and grids	
Capacity	100 ml, graduations at 20, 50 and 100 ml 250 ml, 50, 100, 200 and 250 ml graduations	
Filter diameter	47 mm, prefilter 40 mm (particle testing only)	
Filtration area	13.2 cm ²	
Max. operating pressure	Vacuum only	
Sterilization	Gamma irradiation	
Lot certificate	Recovery rate, sterility and performance test	

Ordering Information

Microsart® @filter 100, Sterile Disposable Filter Units with Lid, 47 mm, 100 ml, Packaged on Trays, Ideal for the Use in Clean Benches, 24 Units

Pore Size	Membrane Filter* Color Grid Color	Order No.
0.2	CN white black	16D0110-07TG
0.45, High Flow	CN white black	16D0110-H6TG
0.45, High Flow	CN gray white**	16D0310-H6TG
0.45	CN green dark green	16D0210-06TG
0.45	RC white (w/o grid)	16D0510-06TG
0.45	CN white black	16D011006TG

Microsart® @filter 250, Sterile Disposable Filter Units with Lid, 47 mm, 250 ml, Packaged on Trays, Ideal for the Use in Clean Benches, 16 Units

Pore Size	Membrane Filter* Color Grid Color	Order No.
0.2	CN white black	16D0125-07TF
0.45, High Flow	CN white black	16D0125-H6TF
0.45, High Flow	CN gray white**	16D0325-H6TF
0.45	CN green dark green	16D0225-06TF
0.65	CN gray white**	16D0325-05TF
0.45	CN white black	16D012506TF

Microsart® @filter 100, Sterile Disposable Filter Units, 47 mm, 100 ml, Stacked and Packaged in Bags, Ideal for the Use with Microsart® Funnel Dispenser, 60 Units

Pore Size	Membrane Filter* Color Grid Color	Order No.
0.2	CN white black	16D0110-07BL
0.45, High Flow	CN white black	16D0110-H6BL
0.45, High Flow	CN gray white**	16D0310-H6BL
0.45	CN green dark green	16D0210-06BL
0.45	RC white (w/o grid)	16D0510-06BL
0.45	CN white black	16D011006BL

Microsart® @filter 250, Sterile Disposable Filter Units, 47 mm, 250 ml, Stacked and Packaged in Bags, Ideal for the Use with Microsart® Funnel Dispenser, 48 Units

Pore Size	Membrane Filter* Color Grid Color	Order No.
0.2	CN white black	16D0125-07BK
0.45, High Flow	CN white black	16D0125-H6BK
0.45, High Flow	CN gray white**	16D0325-H6BK
0.45	CN green dark green	16D0225-06BK
0.65	CN gray white**	16D0325-05BK
0.45	CN white black	16D012506BK

Accessories

Description	Order No.
Microsart® Funnel Dispenser	16A08

Funnel dispenser for secure removal of single, sterile Microsart® @filter packaged in bags

^{*} CN = Cellulose Nitrate (Cellulose ester), RC = Regenerated Cellulose

^{**} Gray membranes after wetting black

Microsart® Funnel 100 | Microsart® Funnel 250

Sterile Disposable Funnels with Click-Fit







In microbiological quality control, sterility of the equipment used for processing samples is a necessary basic requirement. The re-useable funnels made of stainless steel or other materials which are used for membrane filtration are usually sanitized between samples by flaming or with hot water. Both of these methods can be insufficiently reliable if not properly performed. Alternatively, the funnels can be sterilized by autoclaving, but this is too laborious for routine use. A disposable filter funnel is the ideal combination for reliability and time saving.

Description

Microsart® Funnels are sterile plastic funnels, which are available for the filtration of various sample volumes. They allow quick performance of the filtration steps required in the routine testing of water, food and beverages, pharmaceutical and cosmetic products.

A Sartorius Stedim Biotech 47 mm gridded membrane is placed on a stainless steel filter support. A Microsart® Funnel is simply and practically fitted on. The sample is filtered.

The funnel is made of polypropylene and thus is elastic enough for optimal sealing with a Click-Fit closure. Graduations are marked to allow accurate sample volumes. The large inner diameter ensures a high flow rate. The optimized shape allows thorough rinsing of the system subsequent to filtration. No liquid is retained in the filter funnel.

Microsart® Base 47 mm

The Microsart® Base 47 mm is the perfect addition to existing Combisart® and Microsart® Combi.jet stainless steel manifolds. The slightly recessed frit ensures the plane positioning of the membrane filter. Thus wrinkled membranes, which make the counting of the colony growth difficult, are eliminated. Lateral notches make sure that the membrane can be removed easily after filtration.

Microsart® Funnel Dispenser

The Funnel Dispenser for secure removal of single, sterile Microsart® Funnels has proven itself in practice. Even after opening the bag, the remaining funnels are protected from secondary contamination. The Microsart® Funnel Dispenser is made of high-grade stainless steel, the dispenser opening is made of polypropylene and contains a silicone O-ring. All these materials guarantee reliable autoclaving.

Applications

Colony counting, particle testing and microscopy

Some of the advantages you will benefit from when using Microsart® Funnel 100:

- Reliable Results

Use a new, sterile funnel for each test for certain prevention of cross contamination!

- Time-Saving

Just change the funnel, rather than spending time sanitizing it!

- Simpler Handling

No more holding hot funnels! And, you can see when filtration has been completed, particularly useful when using manifolds in routine testing.

Specifications

Material	Polypropylene
Capacity	100 ml, graduations at 20, 50 and 100 ml 250 ml, graduations at 50, 100, 200 and 250 ml
Filter diameter	47 mm, prefilter 40 mm (particle testing only)
Filtration area	13.2 cm ²
Max. operating pressure	Vacuum only
Sterilization	Ethylene oxide
Lot certificate	Sterility and performance test

Ordering Information

Microsart® Funnel 100, Sterile Disposable Funnel, 100 ml, 100 Units

Description	Order No.
Microsart® Funnel 100, sterile in 5 sealed bags	16A0710N

Microsart® Funnel 250, Sterile Disposable Funnels, 250 ml, 96 Units

Description	Order No.
Microsart® Funnel 250, sterile in 6 sealed bags	16A0725N

Accessories and Replacement Parts

Description	Order No.
Microsart® Funnel Dispenser Funnel dispenser for secure removal of single, sterile Microsart® Funnels	16A08
Microsart® Base 47 mm, with frit, stainless steel base for Combisart® and Microsart® Combi.jet Optimized for the use with 47 mm membranes, Click-Fit closure for Microsart® Funnel, Microsart® @filter and other funnel types sealed by bayonet closure	1ZU0002
Silicone O-ring for Microsart® Base 47 mm male thread (pack size 3)	6980274
Replacement frit for Microsart® Base, stainless steel	1ZU0001

Further information about Microsart® Combi.jet and Combisart® stainless steel manifolds you will find on the following pages.

Biosart[®] 250 Funnels



In microbiological quality control, sterility of the equipment used for processing samples is a necessary basic requirement. The reuseable funnels made of stainless steel or other materials which are used for membrane filtration are usually sanitized between samples by flaming or with hot water. Both of these methods can be insufficiently reliable when not properly performed. Alternatively, the funnels could be sterilized by autoclaving, but this is too laborious for routine use. A disposable sterile funnel in a certified quality is the ideal solution.

Description

The Biosart® 250 Funnel has been specifically designed for microbiological and analytical quality assurance. Biosart® 250 are sterile funnels which allows for fast filtration required in the routine testing of pharmaceutical and cosmetic products, water, food and beverages and other liquids. A Sartorius Stedim Biotech gridded membrane is placed on a stainless steel filter support. A Biosart® 250 Funnel is simply fitted on and the sample is filtered. The funnel is made of polypropylene and is sufficiently elastic for optimal sealing with a bayonet-type closure. Graduations are marked at 50, 100, 150, 200 and 250 ml

for exact sample volumes. The large inner diameter ensures a high flow rate. The conical form allows a thorough rinsing of the system subsequent to filtration. No liquid is retained in the filter funnel.

Applications

Colony counting, particle testing and microscopy

Some of the advantages you will benefit from when using Biosart[®] 250 Funnels:

Superior Performance

- High flow rate
- High total throughput

Safe & Reliable

- Sterile or individually, sterile packaged
- No risk of cross contaminations
- No leakages due to proven closure technique
- No holding of hot funnels
- Visibility of the complete filtration

Economical

- Ready to connect and easy to use
- Minimal amount of equipment needed
- Autoclavable (to a limited extend)

Specifications

Material	Polypropylene
Capacity	250 ml, 50 ml graduations
Filter diameter	47 mm (or 50 mm), prefilter 40 mm
Filtration area	12.5 cm ²
Max. operating pressure	Vacuum only
Sterilization	Ethylene oxide
Lot certificates	Sterility and performance tests

Ordering Information

Biosart® 250 Funnels, Ready to Use Filter Funnels, 250 ml, 50 Units

Description	Order No.
Biosart® 250 Funnel, 50 units, individually, sterile-packaged	1640725ACK
Biosart® 250 Funnel, 50 units, sterile-packaged	1640725ALK

Combisart® – The Sterile-Vented Filter Station

Individual and Multi-Branch Systems









The Sartorius Stedim Biotech Combisart®, system enables you to select the optimal hardware and consumables for your needs in microbiological analysis or particle count in quality assurance. Combisart® features a modular design and field-proven standard accessories to make your choice easier.

Description

At the heart of the Combisart® system is a high-grade stainless steel manifold or individual system designed to accommodate all types of filter holders and funnels such as:

- Ready-to-use units like Microsart®
 Funnels 100 and 250, Microsart® @filter
 100 and 250, Biosart® 100 Monitors and
 Biosart® 250 Funnels
- Flammable units such as stainless steel funnels for colony counting
- Autoclavable reusable funnels made of glass or polycarbonate

The outlet of the 1- and 3-branch manifolds are newly Quick Connection Nipples, which could be used together with Quick Connection Couplings (more information under Microsart® Combi.jet) or as hose nipples for vacuum tubings. The low height of the manifold ports is particularly advantageous for working on a clean bench. For low number of samples, we recommend the use of the 1-branch manifold 16844 or the individual base 16841 on the top of a suction flask. For large number of samples, we recommend the 3- or 6-branch manifolds.

Sterile Venting

A special feature of the Combisart® system is the stainless steel three-way valve (tap). They allows the vacuum for each filter holder to be individually controlled and each filter station to be sterilely vented. This rules out secondary contamination of the underside of the filter.

Sterilization

The system is compliant with ISO 8199 with regards to the sterilization methods of the equipment described in the "General Guide to enumeration of micro-organisms by culture". Since the most reliable sterilization method is autoclaving, the Combisart® design offers a unique advantage for this method. After inserting the membrane filters in the filter holders, you can simply unscrew them as an entire unit from each workstation and autoclaved them. This method increases reliability and saves sterilization capacity.

The Right Equipment for Your Application

In connection with the single base 16840 (for 50 mm membranes) the manifolds are flexible to adapt disposable Biosart® 250 or stainless steel funnels. The stainless steel filter support of the single base 16840 allows a homogenous distribution of the residues on the membrane filter surface.

Alternatively to 16840 the Microsart® Base 47 mm 1ZU---0002 is highly recommended for all 47 mm membrane filters, Microsart® Funnels and for Microsart® @filter.

The Biosart® 100 adapter 16424 ensures that the Monitors are positioned perfectly, minimizing the risk of contamination during filtration.

3 or 6 polycarbonate holders of the type 16511 can be screwed onto the manifold directly.

Glass units (16306 or 16307) can be fitted by using corresponding adapter-|stopper-combinations.

Maximum Flexibility

The turnable single base for 50 mm membranes 16840 or the Microsart® Base 47 mm features additional advantages you will benefit from:

- You can pour out a non-filterable sample from each unit
- Filtration equally easy for left- or right handed users in your laboratory, because funnels can be positioned to suit the individual user

Some of the advantages you will benefit from when using the Combisart® System:

Safe & Reliable

- Sterile venting of each membrane after filtration
- Sterilization acc. to ISO 8199
- Special polished stainless steel surfaces allow easy cleaning & rinsing
- Low height is advantageous for working on a clean bench

Saves Time

- Filtration of 3 or 6 samples in parallel
- Easy pouring out of non-filterable samples
- Equally easy for right- and left-handed users

Economical

- Maximum flexibility due to different set-ups
- Space-saving in the autoclave
- Stainless steel 304 long lifecycle

Combisart® Hardware-Setups

Filtration systems fast and easy completed at www.sartorius.com/microbio

Specifications

Stainless steel quality	High-grade stainless steel: B.S. 304S31 AISI 304
Dimensions in mm (L H D)	3-branch manifold: 435 103 120 6-branch manifold: 910 103 120
Max. operating pressure	Vacuum only
Sterilization	By autoclaving (max. 134°C), By dry heat (max. 180°C), By flaming, By other methods acc. to ISO 8199
Parts and materials	Lid, funnel, base part, filter support, clamp and tap made of stainless steel. Silicone flat gasket. Silicone lid seal
Flow rate per filter station for water at 90% vacuum	200 ml/min with 0.2 μm membrane filter 600 ml/min with 0.45 μm membrane filter
Filtration area	12.5 cm ² (if using stainless steel funnels)
Suitable membrane filter diameter	50 mm (47 mm, if using a 47 mm frit 6980103)
Outlet spout (individual system)	10 mm outer diameter
Inlet (branches only)	Female thread, TR 20×2
Outlet (1- and 3-branches only)	Quick Connection Nipple DN 7 (tubings with DN 10 are connectable)
Outlet (6-branch)	Hose nipple DN 10

Ordering Information

Combisart® Individual System and Multi-Branch Manifolds, Made of High-Grade Stainless Steel, Pre-Assembled with Stainless Steel Funnels and Lids

Description	Capacity	Order No.
Combisart [®] individual filter holder, stainless steel, 100 ml	1×100 ml	16219-CS
Combisart [®] individual filter holder, stainless steel, 500 ml	1×500 ml	16201-CS
Combisart® 1-branch stainless steel manifold, 100 ml	1×100 ml	16844-CS
Combisart® 1-branch stainless steel manifold, 500 ml	1×500 ml	16845-CS
Combisart® 3-branch stainless steel manifold, 100 ml	3×100 ml	16824-CS
Combisart® 3-branch stainless steel manifold, 500 ml	3×500 ml	16828-CS
Combisart® 6-branch stainless steel manifold, 100 ml	6×100 ml	16832-CS
Combisart® 6-branch stainless steel manifold, 500 ml	6×500 ml	16831-CS

Combisart® Individual and Multi-Branch Bases, Made of High-Grade Stainless Steel, Without Funnels and Lids, to Accommodate Various Funnel Types

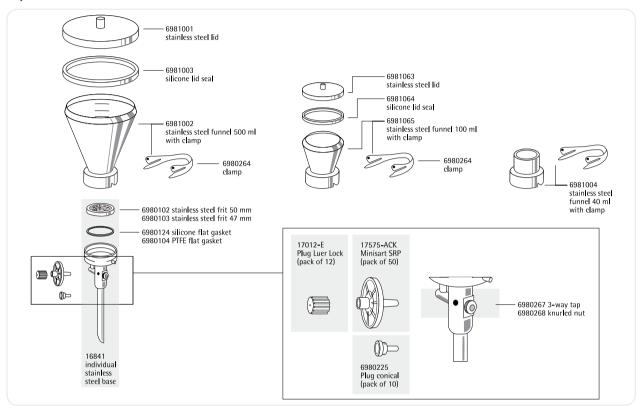
Description	Order No.
Combisart® individual base, stainless steel, with frit (50 mm), to accommodate stainless steel funnels and Biosart® 100 250	16841
Combisart® 1-branch stainless steel manifold, without frit	16844
Combisart® 3-branch stainless steel manifold, without frits	16842
Combisart® 6-branch stainless steel manifold, without frits	16843
Combisart® Single base with frit (for 50 mm membranes), stainless steel, accommodate stainless steel funnels and Biosart® 100 250	16840
Microsart® Base 47 mm, with frit, stainless steel base for Combisart® and Microsart® Combi.jet	1ZU0002
Ontimized for the use with 47 mm membranes. Click-Fit closure for	

Optimized for the use with 47 mm membranes, Click-Fit closure for Microsart® Funnel, Microsart® @filter and other funnel types sealed by bayonet closure

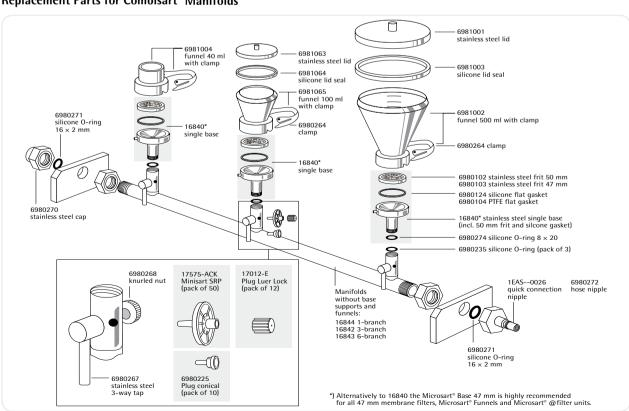
Combisart® Hardware Set-Ups Choose complete filtration systems easy and fast under: www.sartorius.com/microbio



Replacement Parts for Combisart® Individual Filter Holders



Replacement Parts for Combisart® Manifolds



Accessories and Replacement Parts for the Combisart® System

Description	Qty.	Order No.
Minisart® SRP25, sterile filter for venting, 0.2 μm, individually sterile-packaged, could be autoclaved 5 times	50	17575ACK
Plug luer lock, to close the Minisart® inlet, if sterile venting is not required	12	17012E
Plug, conical, to close the venting hole beside the 3-way-valve, if sterile venting is not required	10	6980225
Silicone O-ring for single base 16840 male thread (also 1ZU0002)	3	6980274
Silicone O-ring for manifold female threads	3	6980235
Silicone flat gasket underneath the frit (16840)	1	6980124
PTFE flat gasket underneath the frit (16840)	1	6980104
Stainless steel frit, 50 mm diameter (16840)	1	6980102
Stainless steel frit, 47 mm diameter (16840)	1	6980103
Quick Connection Nipple, stainless steel	1	1EAS0026
Hose nipple, stainless steel, DN 10	1	6980272
Stainless steel frit for Microsart® Base 47 mm (1ZU0002)	1	1ZU0001

Funnels, Lids, Seals and Filter Holders to Connect on the Combisart® System

Description	Capacity	Membrane Filter Diameter	Order No.
Stainless steel funnel with closure clamp	100 ml	47 50 mm	6981065
Lid, stainless steel	for 100 ml funnel		6981063
Lid seal, silicone	for 100 ml funnel		6981064
Stainless steel funnel with closure clamp	500 ml	47 50 mm	6981002
Lid, stainless steel	for 500 ml funnel		6981001
Lid seal, silicone	for 500 ml funnel		6981003
Stainless steel funnel with closure clamp	40 ml	47 50 mm	6981004
Polycarbonate filter holder, complete with filter support and funnel	250 ml	47 mm	16511
Glass filter holder, complete with filter support, funnel and metal clamp	30 ml	25 mm	16306
Glass filter holder, complete with filter support, funnel and metal clamp	250 ml	47 50 mm	16307

Combisart® Adapter, to Accommodate Various Funnel Types

Description	Adaptation	Order No.
Biosart® 100 Adapter, silicone	Biosart [®] 100 Monitors onto 16840 (Combisart [®] single base) or onto 16841 (individual base)	16424
Biosart® 100 Adapter, stainless steel with silicone stopper	Biosart [®] 100 Monitors onto Combisart [®] manifolds 16844, 16842 and 16843	16835
Glass funnel Adapter, stainless steel with silicone stopper	16306 15 (glass funnel, 30 ml) onto Combisart [®] manifolds 16844, 16842 and 16843	16836
Glass funnel Adapter, stainless steel with silicone stopper	16307 (glass funnel, 250 ml) onto Combisart [®] manifolds 16844, 16842 and 16843	16837

Microsart[®] Combi.jet

2-Branch Stainless Steel Manifold for Microbiological Analysis



The Microsart® Combi.jet is a 2-branch manifold, made of high-grade stainless steel. The manifold has been specifically designed for the use together with the Microsart® e.jet Transfer Pump. The system is able to create sufficient vacuum for vacuum filtration concomitantly transferring the filtered liquid directly to waste. Microsart® Combi.jet and Microsart® e.jet can be easily connected and disassembled by the innovative Quick Connection technology.

Compact Design

The complete traditional equipment, such as connectors, tubes, suction flask, protection filter, Woulff's bottle and a vacuum pump, requires a lot of laboratory space and is time consuming to operate and maintain. Microsart® Combi.jet reduces operating complexity due to its small and compact design. The Transfer Pump Microsart® e.jet fits visually and ergonomically into this design.

Quick Connection

Building-up the vacuum filtration system is easy and fast thanks to the innovative Quick Connection Coupling and Nipples at the Microsart® Combi.jet manifold and Microsart® e.jet Transfer Pump. Simply push-to-connect for assembling and pull-to-disassembling the whole system within seconds.

Sterile Venting

A special feature of the Microsart® Combi. jet manifold are the stainless steel three-way valves (taps). They allow the vacuum for each filter holder to be individually controlled and each filter station to be sterilely vented. This rules out secondary contamination of the underside of the filter.

Maximum Flexibility

The Microsart® Combi.jet enables you to select the optimal hardware and consumables for your needs in microbiological analysis in quality assurance. The heart of the whole system is the Microsart® Combi. jet, the stainless steel 2-branch manifold, designed to accommodate all types of filter holders and funnels such as:

- Ready-to-use units Microsart® @filter 100 and 250
- Ready-to-use units Microsart® Funnel 100 and 250
- Ready-to-use units Biosart[®] 100 Monitors
- Ready-to-use units Biosart® 250 Funnels
- Flammable units such as stainless steel funnels
- Autoclavable glass filter holders
- Autoclavable polycarbonate filter holder

Reliability: Ideal for Microbiology Applications

- Sterile venting after filtration
- Easy to clean and sanitize
- Smooth and reliable filtration

Economically Efficient

- Saving time due to Quick Connection technology
- Saving work space (saves 70%)
- No need of suction flasks and water traps

Specifications

Microsart® Combi.jet

Stainless steel quality	High-grade stainless steel: B.S. 304S31 AISI 304
Dimensions in mm (L H D)	246 98 130
Max. operating pressure	Vacuum only
Sterilization	By autoclaving (max. 134°C)
Parts and materials	Manifold: stainless steel, silicone O-ring
Quick Connection Coupling	PVDF, closure: stainless steel, sealing: FKM FPM
Inlet (manifold)	Female thread, TR 20×2
Outlet	Quick Connection Coupling (female), inner diameter NW 7, non-shut-off

Microsart® Base 47 mm

Materials	stainless steel, silicone O-ring
Suitable membrane filter diameter	47 mm
Filtration area (e. g. for the use with Microsart® Funnels)	12.5 cm ²

Ordering Information

Microsart® Combi.jet 2-Branch Manifold, Made of High-Grade Stainless Steel, Without Frits and Funnels, to Accommodate Various Funnel Types

Description	Order No.
Microsart® Combi.jet 2-branch manifold, without frits	16848-CJ
Microsart® Base 47 mm, with frit, stainless steel base for Combisart® and Microsart® Combi.jet Optimized for the use with 47 mm membranes, Click-Fit closure for Microsart® Funnel, Microsart® @filter and other funnel types sealed by bayonet closure	1ZU0002

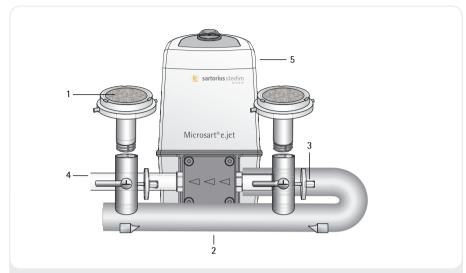
Accessories and Replacement Parts

Description	Qty.	Order No.
Minisart [®] SRP25, sterile filter for venting, 0.2 μm, individually sterile-packaged, could be autoclaved 5 times	50	17575ACK
Plug luer lock, to close the Minisart inlet, if sterile venting is not required	12	17012E
Plug, conical, to close the venting hole beside the 3-way-valve, if sterile venting is not required	10	6980225
Silicone O-ring for Microsart® Base 47 mm male thread	3	6980274
Silicone O-ring for manifold female threads	3	6980235
Combisart® single base, stainless steel, optimal for the use with 50 mm membrane filters, funnel closure by bayonet or adapter	1	16840
Microsart® Combi.jet Coupling, Quick Connection, PVDF	1	1EAS0022

Funnels and filter holders to connect onto the Microsart® Combi.jet manifold are equivalent to those for the use with the Combisart® system (page 35).

How to Set-up a Vacuum Filtration System

Microsart® Combi.jet 2-Branch Stainless Steel Manifold plus Microsart® e.jet

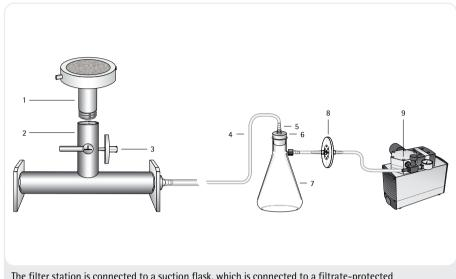


The filter stations are directly connected to the Transfer Pump for simultaneous transfer of the filtrate to waste. Easy assembling thanks to Quick Connection technology.

Pos.	Description	Qty.	Order No.	Detailed Information on Page
	Microsart® Combi.jet stainless steel equipr	nent:		41
1	Microsart [®] Base 47 mm	2	1ZU0002	
2	Microsart® Combi.jet 2-branch manifold	1	16848-CJ	
	Sterile venting of the filter station:			39
3	Minisart [®] SRP25, 0.2 μm	1	17575ACK	
4	Silicone tubing, pressure-sided, 1 m	2*	1ZAS0007	53
5	Vacuum Pump: Microsart® e.jet Transfer Pump, 230 V, 50 Hz	1	166MP-4	52
	Additional accessories: Microsart® @filter 100, sterile filter units, packaged on trays	1	16D0110-H6TG	29
	Stainless steel tweezers	1	16625	57
	Colony Counter	1	17649	56
	Incubator	1	18119	56
	Container for anaerobic incubation	1	16671	57

^{*} required length depends on distance between Transfer Pump and drain

Combisart® 1-Branch Stainless Steel Manifold Plus Microsart® mini.vac

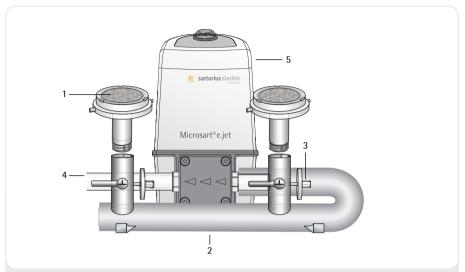


The filter station is connected to a suction flask, which is connected to a filtrate-protected vacuum pump.

Pos.	Description	Qty.	Order No.	Detailed Information on Page
	Combisart® stainless steel equipment:			35
1	Combisart® single base, 50 mm	1	16840	
2	Combisart® 1-branch manifold	1	16844	
	Sterile venting of the filter station:			39
3	Minisart [®] SRP25, 0.2 μm	1	17575ACK	
4	Rubber vacuum hose, 1 m	3*	16623	49
	Suction flask and stopper:			48
5	Tube connector	1	17204	
6	Silicone stopper	1	17173	
7	Suction flask, 2 liters	1	16672	
	Water trap for pump protection:			49
8	Vacusart [®] , 0.45 μm	1	17804M	
	Vacuum Pump:			50
9	Microsart [®] mini.vac, 230 V, 50 Hz	1	16694-2-50-06	
	Additional accessories:			
	Microsart® e.motion Dispenser	1	16712	13
	Stainless steel tweezers	1	16625	57
	Colony Counter	1	17649	56
	Incubator	1	18119	56
	Stainless steel prefilter attachment	1	16807	57
	Container for anaerobic incubation	1	16671	57

^{*} required length depends on distance between the filter station and the vacuum source

Combisart® 1-Branch Stainless Steel Manifold plus Microsart® e.jet



The filter station is directly connected to a vacuum fluid pump for simultaneous transfer of the filtrate to waste. Easy assembling thanks to Quick Connection technology.

Pos.	Description	Qty.	Order No.	Detailed Information on Page
	Combisart® stainless steel equipment:			35
1	Combisart® single base, 50 mm	1	16840	
2	Combisart® 1-branch manifold	1	16844	
	Sterile venting of the filter station:			39
3	Minisart [®] SRP25, 0.2 μm	1	17575ACK	
4	Silicone tubing with Quick Connection Coupling, 20 cm, vacuum-sided	1	1ZA0006	53
	Vacuum Pump:			52
5	Microsart® e.jet Transfer Pump	1	166MP-4	
6	Silicone tubing, pressure-sided 1 m	2*	1ZAS0007	53
	Additional accessories:			
	Microsart® e.motion Dispenser	1	16712	13
	Stainless steel tweezers	1	16625	57
	Colony Counter	1	17649	56
	Incubator	1	18119	56
	Stainless steel prefilter attachment	1	16807	57
	Container for anaerobic incubation	1	16671	57

^{*} required length depends on distance between vacuum source and drain

Traditional Multi-Branch Manifolds & Individual Filter Holders

Made of Stainless Steel, Glass and Polycarbonate







Individual Filter Holders

The three stainless steel holder types differ only in the funnel capacity (either 40 ml, 100 ml or 500 ml). They have been designed specifically for applications in which the particles or microorganisms retained on the membrane filter surface are of interest. The stainless steel frit filter support ensures a uniform distribution of the residues. Simple handling is very important regarding routine examinations. Stainless steel taps in the base allow the vacuum to be turned on and off. The special closure clamps simplify the addition or removal of the funnels adding to the ease of use.

Multi-Branch Manifolds

The manifold systems are available with 100 ml or 500 ml capacity funnels. The three or six separate filter holders save time when mass examinations have to be carried out. Due to the stainless steel taps on the manifold ports, the vacuum for each holder can be turned on and off individually. The

stainless steel frit allows homogenous distribution of the residues on the membrane filter surface. Funnel and filter support can be disinfected by flaming.

Glass Filter Holders

These filter holders are available for the filtration of small volumes with a 30 ml top part and for larger volumes with a 250 ml top part. They can be sterilized by autoclaving (max. 134°C) or by dry heat (max. 180°C). The glass frit ensures uniform distribution of retained residue.

Polycarbonate Filter Holders

Type 16510 is complete with receiver flask, and can be operated with vacuum as well as with slight overpressure (0.5 bar is recommended for highest standing times). Type 16511 is like 16510, but without receiver flask. It is used on a suction flask or a vacuum manifold e. g. Combisart® systems. Both devices can be sterilized by autoclaving (max. 121°C).



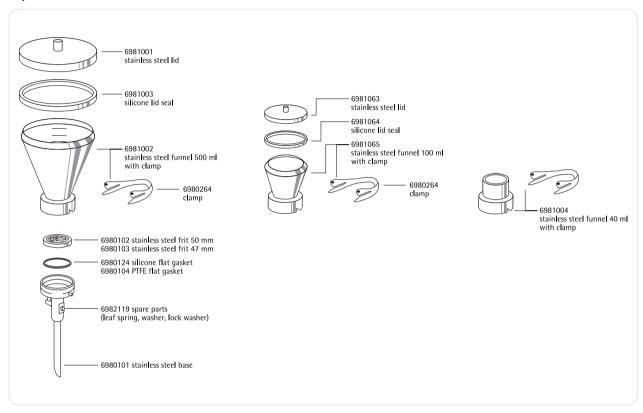




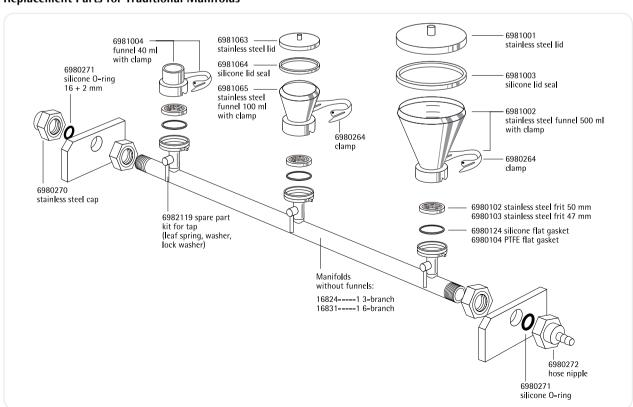
Specifications

Stainless steel quality	High-grade stainless steel: B.S. 304S31 AISI 304
Dimensions in mm (W H D)	3-branch manifold: 3×100 ml: 432 184 120 3×500 ml: 442 262 132 6-branch manifold: 6×100 ml: 906 268 120 6×500 ml: 916 329 132
Max. operating pressure	Vacuum or max. 2 bar pressure (29 psi)
Sterilization	By autoclaving (max. 134°C), By dry heat (max. 180°C), By flaming, By other methods acc. to ISO 8199
Parts and materials	Lid, funnel, base part, – filter support, clamp and tap made of stainless steel. Silicone flat gasket. Silicone lid seal
Flow rate per filter station for water at 90% vacuum	200 ml/min with 0.2 μm membrane filter 600 ml/min with 0.45 μm membrane filter
Filtration area	12.5 cm ²
Suitable membrane filter diameter	50 mm (47 mm, if using a 47 mm frit filter support 6980103)
Outlet spouts (individual system)	10 mm outside diameter
Outlet (branches only)	Hose nipple, DN 10

Replacement Parts for Traditional Individual Filter Holders



Replacement Parts for Traditional Manifolds



Ordering Information

Individual Stainless Steel Filter Holders, Pre-Assembled with Stainless Steel Funnels and Lids

Description	Capacity	Order No.	
Individual stainless steel filter holder, 100 ml	1×100 ml	16219	
Individual stainless steel filter holder, 500 ml	1×500 ml	16201	
Individual stainless steel filter holder without lid. 40 ml	1×40 ml	16220	

Multi-Branch Manifolds, Stainless Steel, with Stainless Steel Funnels and Lids

Description	Capacity	Order No.	
3-branch stainless steel manifold, 100 ml	3×100 ml	16824	
3-branch stainless steel manifold, 500 ml	3×500 ml	16828	
6-branch stainless steel manifold, 100 ml	6×100 ml	16832	
6-branch stainless steel manifold, 500 ml	6×500 ml	16831	

Glass Filter Holders

Description	Membrane Filter Diameter	Capacity	Order No.
Glass filter holder, complete with filter support, funnel and metal clamp	25 mm	30 ml	16306
Glass filter holder, complete with filter support, funnel and metal clamp	47 50 mm	250 ml	16307

Polycarbonate Filter Holder

Description	Membrane Filter Diameter	Capacity	Order No.
Polycarbonate filter holder, with 250 ml top part and receiver flask, for vacuum or pressure filtration	47 mm	250 ml	16510
Polycarbonate filter holder, with 250 ml top part, for vacuum filtration only	47 mm	250 ml	16511

Accessories for Vacuum Filter Holders and Manifold Systems



Suction Flasks and Stoppers

Suction Flask, 2 Liter Capacity

Vacuum-resistant flask made of duran 50 glass with plastic safety hose nipple according to the – German Industrial Standard No. 12476. Outer diameter of the hose nipple, 9 mm. Inner diameter of the opening, 60 mm. Stoppers are not enclosed.

A 1-liter capacity flask is available for countries which do not have safety restrictions on glass hose nipples.

Ordering Information

Suction Flasks

Description	Order No.
Suction flask, 5 liters acc. to DIN 12476, incl. stopper 75 D and glass tube	166721
Suction flask, 2 liters acc. to DIN 12476, without stopper	16672
Tube connector for connecting a Combisart® stainless steel manifold to a suction flask 1 or 2 liters (not necessary when a Vacusart® is connected directly to the bored stopper)	
Suction flask, 1 liter (not available in countries which have safety restrictions on glass hose nipples)	16606

Replacement Parts

Description	Order No.
Glass tube for silicon stopper 75 D for suction flask 5 liters 166721	1EAQ0017
Bored stopper 75 D for suction flask 5 liters 166721	1EAS0019
Assembling kit for hose barb for suction flask 5 liters 166721	1EA0018
Hose barb, complete, Polypropylene, for suction flask 2 liters 16672	6983003

Bored Stoppers for Suction Flask 2 Liters 16672

Description	Adaptation	Order No.
Silicone stopper	Combisart® individual base 16841 or other individual stainless steel filter holders (16201, 16219, 16220) onto the suction flask 16672	17173
Silicone stopper	16306 15 (glass funnels, 30 ml) onto the suction flask 16672	17174
Silicone stopper	16307 (glass funnel, 250 ml) onto the suction flask 16672	17175

Bored Stoppers for Suction Flask 1 Liter 16606

Description	Adaptation	Order No.
Silicone stopper	Combisart® individual base 16841 or other individual stainless steel filter holders (16201, 16219, 16220) onto the suction flask 16606	17004
Silicone stopper	16306 15 (glass funnels, 30 ml) onto the suction flask 16606	17005
Silicone stopper	16307 16 (glass funnel, 250 ml) onto the suction flask 16606	17006

Water Traps

Used between suction flask and vacuum source, in order to prevent overflow of filtrate into an electric vacuum pump.



Vacusart®

Vacusart® is a ready-to-connect filtration unit, consisting of a polypropylene housing and a hydrophobic, but air-permeable PTFE membrane with a pore size of 0.45 µm. Vacusart® is perfectly suitable for the protection of vacuum pumps. It could be put directly into the hole of the bored stopper and connected with the rubber hose to the vacuum pump.

Ordering Information

Description	Order No.
Vacusart® water trap, pack of 3	17804M



Woulff's Bottle, 500 ml

Used between suction flask and vacuum source. Allows simple control of the vacuum with glass units without a separate tap and prevents furthermore the filtrate from overflowing from the suction flask.

Ordering Information

Description	Order No.
Woulff's bottle, 500 ml	16610



Rubber Vacuum Hose (1 Meter)

Thick-walled rubber hose for connecting the system components, e. g. suction flasks, vacuum pumps, etc. When ordering, please state length required in meters.

Description	Order No.
Rubber vacuum hose (1 meter)	16623

Electric Vacuum Pumps



Microsart® mini.vac | Microsart® maxi.vac

Neoprene membrane pumps with low noise level, oil- and maintenance-free; reliable sources of vacuum.

The new vacuum pump series provides up to date technology for daily use in the Microbiology laboratory environment.

The vacuum produced by the new pumps is controlled and can be easily adjusted to your specifications. Thus damageable cells (e.g. bacteria) are concentrated on the surface or a membrane filter under better conditions, which results in decreased sub lethals, higher recovery rates and shorter incubation times.



Specifications

	Microsart® maxi.vac 16694-2-50-22 16694-1-60-22	Microsart [®] mini.vac 16694-2-50-06 16694-1-60-06
Delivery	22 l/min	6 l/min
Ultimate Vacuum	100 mbar	100 mbar
Noise level [100 mbar]	57.5-59.0 dBA	53.5 dBA
Operating Pressure	1 bar	2.5 bar
Materials (contact with filtrate possible)	Aluminum, CR (Neoprene), NBR (Perbunan)	PPS, EPDM, FPM (Viton)
Connectors for Tube (mm)	ID 9	ID 4
Ambient Temperature	540°C	540°C
Mains	16694-2-50-22: 230 V 50 Hz 16694-1-60-22: 115 V 60 Hz	16694-2-50-06: 230 V 50 Hz 16694-1-60-06: 115 V 60 Hz
Motor Protection	IP 44	IP 20
Power P1	130 W	65 W
Operating Current	0.9 A	0.63 A
Weight	7.1 kg	1.9 kg
Dimensions W H D (mm)	261 204 110	164 141 90
Recommended application	All multi-branch manifolds	Single filtration run up to 3-branch manifolds

Ordering Information

Description	Order No.
Microsart® maxi.vac for multiple filtration runs, 230 V, 50 Hz	16694-2-50-22
Microsart® maxi.vac for multiple filtration runs, 115 V, 60 Hz	16694-1-60-22
Microsart [®] mini.vac up to 3 filter stations in parallel, 230 V, 50 Hz	16694-2-50-06
Microsart® mini.vac up to 3 filter stations in parallel, 115 V, 60 Hz	16694-1-60-06

Replacement Parts

Description	Order No.
Replacement kit for 16694-2-50-22 and -1-60-22, set of one membrane, two valve springs and two head seals	1ED0055
Replacement kit for 16694-2-50-06 and -1-60-06, set of one membrane, two valve springs and two head seals	1ED0054
Sound absorber for 16694-2-50-22 and -1-60-22	1EH0002
Sound absorber for 16694-2-50-06 and -1-60-06	1EH0001
Fine adjustment head for 16694-2-50-22 and -1-60-22	1EV0002
Fine adjustment head for 16694-2-50-06 and -1-60-06	1EV0001
Fine adjustment head for 16694-2-50-06 and -1-60-06, for pressure filtration	1EV0003







Microsart[®] e.jet Transfer Pump with Quick Connection

The Microsart® e.jet is a new vacuum laboratory pump able to create sufficient vacuum for vacuum filtration and concomitantly transferring the filtered liquid directly to waste. The second generation of Microsart® e.jet is ideal for sample preparation in Microbiology achieving a trans membrane pressure of 600 mbar and a higher flow rate of > 4.0 NI/min (4.0 Normliters water displacement by air in one minute). Constant flow rates and a defined maximum vacuum guarantee smooth and reliable filtration.

Reducing Operating Complexity

Until now vacuum equipment for the Membrane Filtration Method consists of numerous parts including connectors, tubes, vacuum containers, protection filter, Woulff's bottle and a vacuum pump. After several samples the vacuum must be broken to empty the filtrate collection container. The complete traditional equipment requires far more laboratory space and is time consuming to operate and maintain. Microsart® e.jet will eliminate the need for side-arm flasks or Woulff's bottles from the laboratory filtration bench.

The Microsart® e.jet pump is an ideal accessory for manifolds up to 3 filter stations. Compared to traditional equip-

ment Microsart® e.jet and a stainless steel manifold require only 30% of the average space meaning in particular less congestion working in Laminar Flow Cabinets.

Traditional vacuum pumps often loose their efficiency and capability to generate sufficient vacuum, when liquid is drawn into the pump head. The Microsart® e.jet is designed to pump both gas and liquids, meaning no loss of efficiency or malfunctions from water drawn into the pump head.

Quick Connection

Building-up the vacuum filtration system is easy and fast thanks to the innovative Quick Connections. The Microsart® e.jet Transfer Pump is equipped with Quick Connection Nipples assembled to Quick Connection Couplings on hose nipples for DN 10 tubings. Simply push-to-connect for assembling and pull-to-disassembling the whole system within seconds. The Quick Connections are non-shut-off.

Some of the advantages you will benefit from when using the Microsart® e.jet

- Ideal for microbiology applications
- No need of suction flasks and water traps
- Saving 70% of work space while saving money – that's economic efficiency

Specifications

Flow rate	> 4.0 NI/min
Max. Vacuum	0.4 bar
Max. Pressure	1.0 bar
Mains	100-240 V 47-63 Hz
Materials (in contact with filtrate)	PTFE, ETFE, Polypropylene, EPDM, POM, PSU
Weight	Pump: 1425.3 g Power supply: 242.6 g
Dimensions (W L H)	120×170×190 mm
Max. ambient Temp.	+5+40°C
Max. Temp of liquid	+5+80°C
Max. viscosity	<150 cSt
Protection type	IP 64
Protection class	III
Inlet Outlet	Quick Connection on hose nipples for DN 10 tubings

Microsart® e.jet with Quick Connection



Ordering Information

Description	Order No.	No. in Picture
Microsart® e.jet Transfer Pump with Quick Connection,	166MP-4	1
without tubings, inlet and outlet hose nipples for DN 10 tubings		

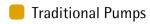
Accessories

Description	Order No.	No. in Picture
Tubing with Quick Connection Coupling (PSU), silicone, 20 cm, for vacuum-sided connection, inner diameter DN 10, outer diameter DN 20, wall thickness 5 mm (when ordering, please state length required in meters)	1ZA0006	2
Silicone tubing, 1 m, for pressure-sided connection, inner diameter DN 10, outer diameter DN 14, wall thickness 2 mm	1ZAS0007	3
Foot switch for Microsart® e.jet Transfer Pump	1ZE0053	

Replacement Parts

•		
Description	Order No.	No. in Picture
Pump head complete for 166MP-3 and 166MP-4	1EP0003	
Power supply complete for 166MP-3 and 166MP-4	1EE0012	
Threaded Fittings		
Quick Connection set, 2 Nipples (POM) on R3/8" male thread and 2 Couplings (PSU) on DN 10 hose nipple	1EAS0027	4
tineda dila 2 coapinigs (150) on bit to nose inppie		
Quick Connection Nipple, stainless steel	1EAS0026	5





Description	Order No.
Multiple filtration runs: 13 mbar final vacuum, 26 l/min max., 220 V, 50 Hz	16612
Multiple filtration runs: 13 mbar final vacuum, 26 l/min max., 110 V, 60 Hz	16615
Individual filtration run: 100 mbar final vacuum, 20 l/min max., 220 V, 50 Hz	16692
Individual filtration run: 100 mbar final vacuum, 20 l/min max., 110 V, 60 Hz	16695



Replacement Parts

Description	Order No.
Set of two neoprene membranes, four valve springs and two neoprene head seals for 16612/16615	6986017
Set of one neoprene membrane, two valve springs and one neoprene head seal for 16692/16695	6986105





Water Jet Pump

Simple vacuum source. For connection to a water tap with G3/4 male thread.

Ordering Information

Description	Order No.
Water jet pump, with G 3/4 female thread	16611



Hand-Operated Vacuum Pump

Practical vacuum source, also outside of a laboratory. Up to 80% vacuum can be obtained. The body is of PVC. Supplied completely with gauge, vacuum release lever and a 60-cm length of clear plastic tubing.

Ordering Information

Description	Order No.
Hand-operated vacuum pump with gauge	16673



Dosing Syringe

The most convenient way to moisten the NPS with water is to use a dosing syringe with an adapted Minisart® syringe filter. Simultaneous sterilization and dispensing of demineralized water in 3.5 ml steps is

easily done by dropping the sinker at the end of the suction tubing into the water, then filling the dosing syringe and dispensing sterile water by operating the twigger automatically.

Description	Order No.
Dosing syringe, 0.5–5 ml	166852
Minisart [®] , 0.2 μm, individually, sterile-packaged	17597K
Replacement part: tubing with sinker for 16685-2 and 16685	6986125
Service Kit for Dosing Syringe 166852	1EP0002



Colony Counter

Compact, handy battery-operated colony counter, it is as simple to use as a ball-point pen, and has a 4-digit LCD-display. The counter is supplied with an additional marker refill.

Ordering Information

Description	Order No.
Colony counter	17649
Replacement part: Black marker refill	6981540

Incubator

Compact, space-saving incubator for the incubation of membrane filters on nutrient pads or other nutrient media. The incubator has a capacity of 18 liters and is designed to hold the following numbers and sizes of petri dishes: 200×47 mm or 160×56 mm | 60 mm or 72×90 mm.

The swing-up cover and removable insertion plate simplify loading and unloading. The cover is opaque, avoiding light penetration into the chamber.

Specifications

Voltage	100-240 V
Frequency	50 60 Hz
Rated power	0.045 kW
Weight	7.2 kg (15 lbs)
Max. shelf load	2 kg (4.4 lbs)
Dimensions W H D (mm)	Inner 290 180 310 Outer 470 260 415
Temperature range	17°C to 40°C
Temperature stability at 37°C	Less than ±0.2°C
Temperature uniformity at 37°C	±1.2°C
Capacity	approx. 18 liters

Description	Order No.
Incubator	18119



Stainless Steel Tweezers

Membrane filters should only be handled with suitable tweezers to avoid contamination which can result from hand contact. Sartorius Stedim Biotech stainless steel

tweezers can be flamed and they are autoclavable. They have blunt-edged tips for a careful, firm hold of the membrane filter.

Ordering Information

Description	Order No.
Stainless steel tweezers	16625



Stainless Steel Prefilter Attachment

The stainless steel prefilter holder allows the removal of coarse, solid particles from samples for microbiological analysis before and during the actual bacteria retentive filtration. The device is clipped between funnel and base of the stainless steel vacuum filter holders. It can be autoclaved and flamed. 11301, a white cellulose nitrate (cellulose ester) membrane filter with a pore size of 8 µm is used as the

prefilter and it retains the coarse suspended particles from the sample, whereas it allows microorganisms to pass through. These microbes are trapped on the surface of the underlying bacteria-retentive membrane filter (e. g. $0.45~\mu m$). After filtration is complete, the test filter is incubated, and the colonies can grow on the filter surface without disturbance from, or being hidden by, an excess of particles.

Ordering Information

Description	Order No.
Stainless steel prefilter attachment	16807
Cellulose nitrate membranes with 50 mm diameter and 8 µm pore size for the prefilter holder, pack of 100, individually, sterile packaged	1130150ACN
Replacement part: support plate, autoclavable, flammable	6981139



Container for Anaerobic Incubation

Stainless steel container with 11.8 cm inner diameter, 10.7 cm depth and a with metal insert for convenient insertion and removal of petri dishes. The plastic lid holds two taps for the vacuum exhaust and for

cleaning with inert gas, with 6 mm hose nipples (for 16623), vacuum gauge and sealing ring. For up to fourteen 60 mm, or up to six 90 mm petri dishes.

Description	Order No.	
Anaerobic container	16671	





Sterisart® Universal Pump







International pharmacopeias require the complete sterility of pharmaceutical products that are injected into the blood stream or that otherwise enter the body below the skin surface. Manufacturer of such products are required to supply proof of sterility of the final product batch.

The Sterisart® Universal Pump is available in two versions: the basic version 16419 and the upgraded version 16420 with display and user software. The pump can be used in clean rooms, integrated into clean benches, or installed countersunk in the working surface of isolators. Its low, compact design has a space-saving footprint – a great benefit for most clean room benchtops and isolators.

Additional Features and Benefits

- Enhanced safety due to the closed system without ventilation
- Robust stainless steel housing
- Compact and ergonomic construction
- Modular design
- Pump available with special software (menu-driven prompts for operator guidance; all process sequences can be logged; barcode recognition)

Special brochures available on request. Order no. SLD1003-e, SLD2010

Specifications

Pump flow rate	70-650 ml/min
Power requirements	100-240 VAC
Frequency	50-60 Hz
Power consumption	100 W
Dimensions Pump Pump with holding ring for	approx. $336 \times 260 \times 210$ mm (with lever) (W×D×H)
bottles, container	approx. $440 \times 365 \times 485 \text{ mm (W} \times D \times H)$
Weight Basic version 16419 Upgraded version 16420 with display and user software	approx. 13.5 kg approx. 14.6 kg

Ordering Information

Description	Order No.
Sterisart® Universal pump, basic version	16419
Sterisart® Universal pump, upgraded version	16420
with display and user software	

Accessories

Description	Order No.
Footswitch	1ZE0033
Adapter for Sterisart® NF units, fitting into container for draining of Millipore Equinox pump	1ZG0014
Transport trolley	1ZE0039
Communication kit	1ZE0040
Installation kit for isolators	1ZE0050

Further accessories are available on request.

Sterisart® NF – Sterility Test Disposables



Sterisart® NF is a completely closed system for the sterility testing of pharmaceutical products. It is based on the membrane filter method, however it eliminates the procedure of manipulating the filters. By this means the main risk of a secondary contamination and false positive results is eliminated. A peristaltic pump transfers the sample into the filtration units. After rinsing, the filtration units are filled with media and used for incubation of the filters without any contact to the environment.

As different pharmaceutical products and their containers need different systems for a convenient and secure sample transfer different versions adapted to the needs are available. Detailled information can be found in the corresponding data sheets Order no. SLD1002-e, SL-2019-e, SLD2006-e, SLD2007-e, S--2019-e, SLD2009-e, SLD2011-e

Sterisart® NF Offers the Following Features and Benefits

Ergonomical and safe handling

- Easy to open packaging
- Large color-coded clamps for optimized use with gloves
- Protective shields to avoid injuries

Reliable results

- Sartochem® membrane for high retention of microbes, low adsorption and high mechanical stability
- Gas-impermeable packaging for use in isolators
- Product and lot information on units and additionally as barcode on packaging

Flexible use

- Different variants with several user friendly adapters for the most common sample containers
- Septum variants for sampling during incubation

Specifications

Pore size of the Sartochem® membrane filter	0.45 μm, tested with Serratia marcescens
Filter area	15.7 cm ² in each Sterisart [®] container
Flow rate (for water)	500 ml/min at 1 bar (approx. 15 psi)
Pore size of the air filters	0.2 μm PTFE, validated acc. to HIMA for the retention of <i>B. diminuta</i>
Sample container capacity	120 ml (graduation marks at 50, 75 and 100 ml)
Max. operating pressure	3 bar (approx. 44 psi) at 20°C
Max. operating temperature	50°C
Sterilization	ETO (ethylene oxid gas) or gamma irradiation



Sterisart® NF alpha

Disposable units for sterility testing in clean rooms, individually, sterile packaged, ETO-sterilized, needles made of flame-sterilizable stainless steel, 10 units

Description	Type of Sample	Type of Sample Container	Order No.
Sterisart® NF alpha with long dual-needle metal spike, sterile-vented	LVPs	Closed glass bottles with septum	16466ACD
Sterisart® NF alpha with long needle and protective plate, inclusive sterile venting needle	LVPs SVPs	Open containers (i.e. glass ampoules, glass bottles), collapsible bags	16467ACD
Sterisart® NF alpha with Luer or Luer Lock connector, inclusive long needle and sterile venting needle	Medical devices	Tubing systems and bags with Luer or Luer Lock connectors	16468ACD





Sterisart® NF gamma

Disposable units for sterility testing in isolators, individually sterile, double-packaged, gamma irradiated, needles made of flame-sterilizable stainless steel, 10 units





Description	Type of Sample	Type of Sample Container	Order No.
Sterisart® NF gamma with long dual-needle metal spike, sterile-vented	LVPs	Closed glass bottles with septum	16466GBD
Sterisart® NF gamma with long needle and protective plate, inclusive sterile venting needle	LVPs SVPs	Open containers (i.e. glass ampoules, glass bottles), collapsible bags	16467GBD
Sterisart® NF gamma with Luer or Luer Lock connection, inclusivelong needle and sterile venting needle	Medical devices	Tubing systems and bags with Luer or Luer Lock connectors	16468GBD
Sterisart® NF gamma with syringe-adapter and long dual-needle metal spike, sterile-vented	Pre-filled syringes	Syringes with and without needles	16469GBD
Sterisart® NF gamma with two dual-needle metal spikes of different length, one is sterile-vented	Lyophilisates, soluble powders, liquid antibiotics	Closed glass vials with septum	16475GBD
Sterisart® NF gamma with short dual-needle metal spike, sterile-vented	SVPs	Closed glass vials with septum	16476GBD
Sterisart® NF gamma with long needle (side side opening, with solid pointed tip, non-coring), protective plate, inclusive sterile venting needle	LVPs, SVPs, eye drops	Closed plastic containers vials ampoules, plastic containers of Blow- Fill-Seal fillings	16477GBD
Sterisart® NF gamma with female Luer Lock connector	NEW Medical devices	Containers bags with Luer Lock male connectors	16478GBD









Sterisart® NF gamma Septum NEW

Disposable units for sterility testing in isolators, Sterisart® NF containers with integrated septum for reliable sterile sampling during incubation. Individually sterilized, doublepackaged, gamma irradiated, needles made of flame-sterilizable stainless steel, 10 units



Description	Type of Sample	Type of Sample Container	Order No.
Sterisart® NF gamma Septum with long dual-needle metal spike, sterile-vented	LVPs	Closed glass bottles with septum	16466GSD
Sterisart® NF gamma Septum with long needle and protective plate, inclusive sterile venting needle	LVPs SVPs	Open containers (i.e. glass ampoules, glass bottles), collapsible bags	16467GSD
Sterisart® NF gamma Septum with syringe-adapter and long dual-needle metal spike, sterile-vented	Pre-filled syringes	Syringes with and without needles	16469GSD
Sterisart® NF gamma Septum with two dual-needle spikes of different length, one is sterile-vented	Lyophilisates, Soluble powders, Liquid antibiotics	Closed glass vials with septum	16475GSD
Sterisart® NF gamma Septum with short dual-needle, sterile vented	SVPs	Closed glass vials with septum	16476GSD





Accessories

Description	Application	Order No.
Sterisart® NF gamma tubing system with two dual-needle metal spikes of different length, needles made of flamable stainless steel	Dissolving and diluting of hardly soluble powders in closed containers	16470GBD
Needle with venting filter, 4 cm, stainless steel, individually sterile packaged, gamma-irradiated, pack size 50	Sterile venting of containers with rinsing solution and nutrient media, additional sterile venting needles, equal to the included needles of the Sterisart® NF units, i.e. type 16467, 16468 and 16477	16596HNK

Further units on request.





Microsart® AMP Mycoplasma

Rapid Real-time PCR Mycoplasma Detection Kit



specific and sensitive detection of Mycoplasma DNA



Microsart® AMP Mycoplasma enables a fast, reliable and sensitive detection of Mycoplasma DNA within a few hours. The test procedure is successfully validated for sensitivity, specificity and robustness according to EP 2.6.7. With a volume range from 200 µl to 18 ml the Microsart® AMP Mycoplasma offers highest flexibility and sensitivity. A simple concentration step using the Sartorius Vivaspin 6 or 20 spin columns is an option for all users who need highest sensitivity. Carefully selected primer probe combinations are highly specific for a region within the 16S rRNA gene of more than 70 Mycoplasma species.

The use of TagMan[®] probes adds specificity to the PCR detection system. The analysis is performed during the cycling process no melting curve analysis is needed.

A detection limit of less than 10 CFU/ml for all Mycoplasma species mentioned in the European Pharmacopoeia fulfills the requirements for the needed sensitivity.

The kit contains dUTP instead of dTTP, so the option is available to degrade amplicons from previous analyses by use of uracil-DNA glycosylase (UNG). Thus the occurrence of false-positive results can be minimized. UNG is not included in the kit.

Applications

The Microsart® AMP Mycoplasma kit is specifically designed for microbiological QC labs in the bio-pharmaceutical industry or contract labs performing Mycoplasma contamination in-process controls and or lot release testing according to EP 2.6.7.

It is used for direct detection of *Mollicutes* (Mycoplasma, Acholeplasma, Spiroplasma) in cell cultures, cell culture media components and derived biologicals.

Sample types:

- Master cell banks
- Working cell banks
- Virus seed lots
- Virus harvests
- Final lots of biologicals produced by cells

Notice to purchaser: Limited License

Purchase of this product includes an immunity from suit under patents specified in the product insert to use only the amount purchased solely in industrial microbiology QA/QC field and also for the purchaser's own internal research. No other patent rights are conveyed expressly, by implication, or by estoppel. Further information on purchasing licenses may be obtained by contacting the Director of Licensing, Applied Biosystems, 850 Lincoln Centre Drive, Foster City, California 94404, USA.

Typical Sampling Steps for Mycoplasma Testing



Specifications

Each kit contains reagents for 25 or 100 reactions. The expiry date of the unopened package is specified on the package label. The kit components are to be stored until use at +2 to +8°C and must be stored after opening and rehydration below -18°C. The lot specific Certificate of Analysis can be downloaded from the manufacturer's website (www.minerva-biolabs.com).

Kit Component	25 Reactions	100 Reactions
Order No.	SMB95-1001	SMB95-1002
Mycoplasma Mix	1 × lyophilized	4 × lyophilized
Rehydration Buffer	1 × 1.3 ml	4 × 1.3 ml
Positive Control	1 × lyophilized	4 × lyophilized
Internal Control	1 × lyophilized	4 × lyophilized
PCR grade Water	1 × 1.4 ml	4 × 1.4 ml

Ordering Information

Microsart® AMP Coating Buffer

Mycoplasma Kits

Description	Quantity	Order No.
Microsart® AMP Mycoplasma	25 tests	SMB95-1001
Microsart® AMP Mycoplasma	100 tests	SMB95-1002
Accessories		
Microsart® AMP Extraction	50 extractions	SMB95-2003
Vivaspin 6, 100,000 MWCO	25 units	VS0641
Vivaspin 20, 100,000 MWC0	12 units	VS2041

 $20 \times 2 \text{ ml}$

SMB95-2002



71

Table of Contents

- 72 MD8 airscan®
- 73 AirPort MD8
- 74 Gelatine Membrane Filters
- 75 BACTair™ Big Impact
- 76 Accessories



MD8 airscan®

Air Sampler for Critical Applications





The system consists of the MD8 airscan® air sampler and disposable gelatine filter units. The system is routinely used for the quantitative detection of air-borne organisms, mainly at filling lines in sterile areas of class A (classification according to "EU Guide for GMP"), isolators, or blow-fill-seal machines.

The exceptionally high air flow rate of 8 m³/h enables isokinetic sampling at flow rates that are usual in laminar flow as well as filtration of 1 m³ air very quickly (less than 8 minutes). The filter unit can be placed separately from the air sampler for remote sampling.

The MD8 airscan® air sampler allows to adjust selectively and easily air flow rate and sample removal speed. By means of a specially developed calibration unit (see accessories), the user can calibrate the MD8 airscan® locally, e.g. within the scope of validation steps.

After removing the sample, the gelatine filter can be placed directly on the agar culture medium for incubation and colony growth.

Specifications

MD8 airscan® Air Sampler

Air flow rate	2.0 m ³ /h – 8 m ³ /h adjustable in 100-liter steps
Timer	1–99 minutes, adjustable in 1-minute steps
Max. deviation	±5% in a temperature range of 15°−35°C
Noise level	For gelatine membrane filters, max. 62 dB (A)
Weight	Approx. 6.5 kg
Dimensions (L×W×H)	375×242×228 mm
Correction of the air flow	When the entered air flow rate cannot be attained, rate setting the display shows the max. attainable flow rate for a corresponding new setting below this value.
Included filter holder	17655 (Gelatine disc filters)

Ordering Information

MD8 airscan® Air Sampler

Description	Order No.
MD8 airscan [®] air sampler, 230 V, 50 Hz	16746
MD8 airscan® air sampler, 115 V, 60 Hz	16747

Each version can be switched from 50 to 60 Hz and back.

Accessories	Order No.
Holder for disposable gelatine filter units	17801

Consumables

Disposable gelatine units, sterile, pack of 10	Order No.
Individually packed in 1 polyethylene bag each	1752880ACD
Individually packed in 3 polyethylene bags each	1752880BZD
Individually packed in 3 polyethylene bags each, but label on innermost bag	1752880VPD

Special brochures available on request. Order no. SMI2001-e | SM-3011-e

AirPort MD8





AirPort MD8 is the air sampler for the pharmaceutical industry, the biotechnology, the food and beverage industry, for hospitals' environmental care and for work safety.

AirPort MD8 Offers the Following Benefits

- Battery-powered and portable for universal use.
- Battery power level clearly indicated so constant performance during sampling is guaranteed.
- Ergonomic design and easy to clean.

- Flexible adjustment possibilities of the volume flow and the sample volume.
- User-friendly prompting with the option of four languages; English, French,
 - German and Spanish.
- Parameters last used stored even after automatic shut-off.
- The device can be calibrated locally.

For guaranteeing reliable and exact measurement results AirPort MD8 uses the gelatine membrane filter method or the impaction method with BACTair $^{\text{\tiny{TM}}}$.

Specifications

AirPort MD8

Volume flow regulation	By an integrated impeller wheel.
Volume flow adjustable	30 l/min., 40 l/min., 50 l/min. and 125 l/min.
Fixed given sample volumes	25, 50, 100, 250, 500, 750 and 1000 liters. In addition, the sample volume can be chosen manually in 5-liter steps.
Operational life with one	Approx. 4.5 hours for 50 l/min battery charge
Noise level	For gelatine membrane filters 48 dB (A)
Weight	Approx. 2.5 kg
Dimensions (L×W×H)	300×135×165 mm
Inclusive adapter	17801 (for disposable gelatine filter units) 17803 (for BACTair™ Plates)
Power Supply	
Battery	NiMH 16.8 Volt/3800 mAh
Battery charger input	100-240 V/47-63 Hz/600 mA
Battery charger output	24 V/1000 mA
Charging time	Approx. 4.5 hours for empty battery

Ordering Information

AirPort MD8

Description	Order No.
AirPort MD8, complete with two adapters (17801 and 17803)	16757
and battery charger (69898525).	


Accessories and Replacement Parts	Order No.
Adapter for BACTair™ on the AirPort MD8 air sampler	17803
Holder for disposable gelatine filter units	17801
Battery charger	69898525

Ordering Information for Consumables

Please refer to the following pages.

Special brochures available on request. Order no. SM-1502-e and SM-4023-e

Gelatine Membrane Filters



Gelatine filters in conjunction with the MD8 air samplers (gelatine filter method) are used for collecting of airborne microbes and viruses. Gelatine filter disposables are individually packed, pre-sterilized and ready-to-connect units, each consisting of a gelatine membrane filter and a holder. Gelatine membrane filters are still available as filter discs, suitable for the filter holder 17655 (80 mm diameter) supplied with the MD8 airscan® air samplers, as well as in smaller diameters.

Gelatine filters in conjunction with the MD8 air samplers offer the following features and benefits:

- "Absolute" retention rate (99.9995% for Bac. sub. niger spores, 99.94% for T3 phages).
- The filter maintains the viability of collected microorganisms for a relevant and meaningful sampling time.
- Gelatine filters are completely watersoluble. Therefore, microbes in one sample can be cultivated in on different nutrient media or low and high bacteria counts can be measured. The sample is not affected by inhibitors.
- The solubility of the gelatine filter is a prerequisite for virus sampling.

Specifications

Gelatine filters	Water soluble, pore size 3 µm, 80 mm diameter, thickness approx. 250 µm
Thermal resistance	Max. 60°C
Air flow rate	Approx. 2.7 I/min./cm ² at $\Delta P = 0.05$ bar
Retention rates	1. Bac. subtilis niger spores 99.9995% at 0.25 m/s inlet velocity. 2. Coli phages: phage T1, 99.9% at 0.3 m/s inlet velocity and 50% rel. air humidity. Phage T3, 99.94% at 0.3 m/s inlet velocity and 80% rel. humidity.
Filtration area	38.5 cm ²
Conditions for use	Room temperature, max. 30°C, max. air humidity 85%
Sterilization	Supplied pre-sterilized by gamma irradiation

Ordering Information

Disposable Gelatine Units, Sterile, Pack of 10

Description	Order No.
Individually packed in 1 polyethylene bag each	1752880ACD
Individually packed in 3 polyethylene bags each	1752880BZD
Individually packed in 3 polyethylene bags each, but label on innermost bag	1752880VPD

Gelatine Disc Filter, Sterile, Sealed in Units of Five Each in a Polyethylene Bag

Diameter	Package Size	Order No.
80 mm	50	1260280ALK
50 mm	100	1260250ALN
50 mm	50	1260250ALK
47 mm	100	1260247ALN
47 mm	50	1260247ALK
37 mm	50	1260237ALK

BACTair™ Air Monitoring

75

BACTair™ – Big Impact

Microbiological Air Monitoring by the Impaction Method





A new developed system for sampling airborne organisms that allows impaction onto culture media plates, where the plates function directly as collection heads. This means that the collection properties are integrated right into the culture media plates. Metal sieve plates or metal collection heads with slots, which have to be sterilized for routine samplings on a regular basis, are eliminated. Now, non-sterile sieves or slots have become a thing of the past.

The geometry of the culture medium plate and the 400 holes in the sieve plate yield exceptional sampling efficiency, which is generally higher than that of other impaction samplers.

This new method uses the AirPort MD8 air sampler to draw the air stream over the BACTair™ Culture Media Plates.
BACTair™ is ready-to-connect to the AirPort MD8.

BACTair™ offers the following benefits

- Individually, sterile packaged
- Integrated disposable sieve
- Pre-filled with agar media
- Samples 1 m³ in just 8 min
- Optimized geometry

Specifications

Material	Polystyrene
Dimensions	116×24 mm
Number of impaction holes	400 holes, Ø 0.47 mm each
High retention of particles	> 0.65 μm
Sterilization	Gamma irradiation

Ordering Information

BACTair™ Culture Media Plates with Agar, 110 mm, Individually, Sterile Packaged, 10 Units

Determination of	Medium Type	Order No.
Total Count	Tryptic Soy Agar (TSA)	14320-110ACD
Yeasts and molds	Sabouraud Agar (acc. USP)	14321-110ACD
Air Sampler		

7 iii Sampiei	
Description	Order No.
AirPort MD8 Air Sampler for BACTair™ incl. charger	16757
Accessories	Order No.
Adapter for BACTair™ on the AirPort MD8 air sampler	17803
Covers for BACTair™ Culture Media Plates, 10×2 units individually, sterile packaged	1ZPX-D0002
BACTair™ Plates, sterile, without media, 50 units	14301-110K

Special brochures are available on request. Order no. SM-4023-e and SL-2047-e

Accessories

For the MD8 Air Samplers



Calibration Unit

The user can calibrate the MD8 airscan® and AirPort MD8 directly on the job by means of the calibration unit*.

This is absolutely necessary above all within the scope of validation steps, for which it is important that the shown air flow rate (desired value at the MD8) corresponds to the actual air amount (actual value at the calibration device). The calibration unit is supplied complete with battery charger | power supply unit (specific for the country in which it is used), filter holder, connectors set and connection tube (PVC, 2 m).

* Alternatively, a maintenance agreement can be signed. Within the scope of the contractual services, Sartorius Stedim Biotech technicians will carry out a calibration of the MD8 at regular intervals

Specifications

Calibration Unit

Dimensions	Length, 300 mm (without filter holder), Width, 390 mm with handles Height, 182 mm min., 200 mm max. (adjustable feet)
Connectors	Quick locks (bayonet principle)
Operational life with full battery	Approx. 4 hours
Charge time for empty battery	Approx. 10 hours
Measuring range	1–16 m³/h
Max. error	1–16 m ³ /h, ±2%
Type of protection	IP 40
Allowable ambient temperature	Min. 0°C, max. 40°C
Weight	Approx. 11 kg

Special brochure available on request. Order no. SL-2028-e

Ordering Information

Description	Order No.
Calibration unit for the MD8 air samplers	16756

77

Tubing and Connectors Set

If the disposable gelatine filter unit is not placed directly at the MD8 airscan®, but at a distance from it, a flexible plastic hose (2 m or 5 m), a connectors set and, if not available, a holder (tripod 16970, double socket 16976, clamp 17037) are necessary for the connection between filter and MD8 airscan®. The autoclavable silicone hose is

used instead of the flexible plastic hose, if the MD8 airscan® has to be used in sterile rooms, operating rooms, isolators, blow-fill-seal machines, etc. With this hose attached to the air outlet connector (exhaust), the waste air can be led off into another room.

Ordering Information

Description	Order No.
Flexible PVC hose with reinforced ends (2 m)	17085
Flexible PVC hose with reinforced ends (5 m)	17088
Silicone tubing, sterilizable (1 m, state length required)	17662
Set of connectors (consisting of 17658 and 17659), aluminum	17657
Connector (air sampler inlet to flexible hose), aluminum	17658
Connector (flexible hose to filter holder adapter), aluminum	17659

Case

A stable case for the transport and the storage of a MD8 airscan[®], incl. accessories.

Ordering Information

Description	Order No.
Case for MD8 airscan®	17208

Aluminum Stack

It consists of a middle part, 10 numbered filter holders and 2 end caps. The stack is first sterilized (by 180°C dry heat, 2 h), and then equipped with the filters under sterile conditions (LF cleanbench). The prepared filter holders are put on one side of the

middle part. After removing the sample, the inserted filter holders are put on the other side of the middle part, so that used and unused filter holders are separated from each other.

Ordering Information

Aluminium Stack

Description	Order No.
Aluminum stack for MD8 air samplers	17656

Replacement Parts

Description	Order No.
Individual filter holders for gelatine filter type 1260280ALK	17655
Middle part	17660
End cap	17661

Accessories for Isolator Application

For the monitoring of isolators with MD8 airscan®, we recommend using stainless steel accessories such as adapters 17016 (DN25) or 17030 (DN30), clamps 17033 for sanitary flanges, connector 17659---001 or 17659---003 (for tri clamp) and the filter holder for gelatine filter disposables 17801---001 as well as a Sartofluor®

capsule with PTFE membrane and sanitary flange inlet and outlet, for sterile air filtration inserted between the MD8 airscan® and isolator. This construction makes it possible that the MD8 air sampler remains outside the critical work area (the barrier function between different clean-room classes is maintained).

Ordering Information

Description	Order No.
Adapter (DN 25 hose barb to 1"–1 1/2" sanitary flange) to connect MD8 airscan® to an isolator via silicone tubing and a filter capsule, stainless steel	17016
Adapter (DN 30 hose barb to 1"-1 1/2" sanitary flange) to connect MD8 airscan® to an isolator via flexible PVC hose and filter capsule, stainless steel	17030
Clamp for 1"–1 1/2" sanitary flanges, stainless steel Clamp for 1"–1 1/2" sanitary flanges, stainless steel	17033
Connector (flexible hose to filter holder adapter), hose nipple, stainless steel	17659001
Connector (flexible hose to filter holder adapter), tri clamp, stainless steel	17659003
Adapter for gelatine filter disposables, stainless steel	17801001
Sartofluor® MidiCap Capsule with PTFE membrane and sanitary flange inlet and outlet, for sterile air filtration inserted between the MD8 airscan® and isolator	5185307TSSS

Accessories for Remote Control Function

Users of the MD8 airscan® now have the possibility of operating this air sampler from a distance, using either of two remote control configurations:

- a) Via a PC (with Microsoft 95/98 or higher) with MD8 airscan® dialog system and cable connection to the MD8 airscan® (1ZE---0004).
- b) Via a PLC interface unit (1ZE---0003).

Ordering Information

Description	Order No.
Remote control (Interface) for MD8 airscan® designed for PLC units	1ZE0003
Remote control for MD8 airscan® for use with PC	1ZE0004
(dialog system software)	

79

Gelatine Membrane Filter, 80 mm, Sterile, Pack of 50 for Use with Stack

Gelatine membrane filters are still available as 80 mm filter discs, suitable for the filter holder supplied with the MD8 airscan. The filters are sterile-supplied, but the filter holders have to be sterilized by dry heat

(180°C, 2h) and then equipped with the filters under sterile conditions. For performing routine check-ups a stack is recommended.

Ordering Information

Gelatine Disc Filters, 3 µm Pore Size, 80 mm, 50 Pieces/Pack

Description	Order No.
Gelatine disc filter, sterile, sealed in units of five each in	12602-080 ALK
a polyethylene bag	

Further Consumables for Air Monitoring

If gelatine filters cannot be used (high humidity, high temperature), it is recommended to use cellulose nitrate filters.

Ordering Information

Cellulose Nitrate Membrane Filters, 80 mm Diameter, 100 Pieces/Pack

Description	Order No.
Cellulose nitrate membrane filters, 0.8 μ m, white with black grid, pre-sterilized in bags of 5	1140480ALN
Cellulose nitrate membrane filters, 0.8 μm, gray with white grid, pre-sterilized in bags of 5	1300480ALN
Cellulose nitrate membrane filters, 8 µm, white no grid, pre-sterilized in bags of 5	1130180ALN



Chemical Compatibility

Table of Contents

- 82 Filter Materials & Mini Cartridges
- 84 Filter Holder | Cartridge Housing | O-ring Materials
- 86 Ready-to-Connect Filtration Units



1. Filter Materials & Mini Cartridges

	Cellulose Acetate	Cellulose Nitrate	Reg. Cellulose	PTFE	Poly- amide	Glass Fiber	Polycar- bonate	Poly- ether- sulfone	Sartobran® P Cartridge	Sartofluor [®] Cartridge
Solvents	111	113	184	118	250	134	230	154		
Acetone	-	-	•	•	-	•	0	-	-	E
Acetonitrile	?	?	•	•	-	?	?	•	?	?
Gasoline	•	•	•	•	•	•	•	•	V	-
Benzene	•	•	•	•	•	•	?	•	_	_
Benzyl alcohol	0	0	•	•	•	•	?	-	0	•
n-Butyl acetate	0	-	•	•	•	•	•	•	E	?
n-Butanol	•	•	•	•	•	•	•	•	•	•
Cellosolve	•	_	•	•	?	•	_	•	_	_
Chloroform	_	•	•	•	•	•	-	_	_	_
Cyclohexane	0	0	•	•	?	•	•	_	0	V
Cyclohexanone	_	_	•	•	•	•	?	?	_	_
Diethylacetamide	_	_	•	•	•	•	?	?	_	?
Diethyl ether	•	_	•	•	•	•	•	?	_	-
Dimethyl formamide	_	_	0	•	0	•	-	?	_	•
Dimethylsulfoxide	_	_	•	•	•	•	-	_	_	•
Dioxane	_	_	•	•	•	•	-	•	-	•
Ethanol, 98%	•	0	•	•	•	•	•	•	•	•
Ethyl acetate	_	_	•	•	•	•	?	_	_	_
Ethylene glycol	•	0	•	•	?	•	•	•	•	•
Formamide	?	?	?	•	?	•	_	?	_	•
Glycerine	•	•	•	•	•	•	•	•	•	•
n-Heptane	•	•	•	•	?	•	?	?	•	V
n-Hexane	•	•	•	•	•	•	•	?	V	_
Isobutanol	0	0	•	•	•	•	•	?	_	•
Isopropanol	•	0	•	•	•	•	•	•	•	•
Isopropyl acetate	0	_	•	•	?	•	?	•	_	•
Methanol, 98%	•	_	•	•	?	•	•	•	•	•
Methyl acetate	_	_	•	•	•	•	?	_	_	•
Methylene chloride	_	0	•	•	•	•	_	_	_	_
Methyl ethyl ketone	_	_	•	•	•	•	?	_	_	•
Methyl isobutyl ketone	•	_	•	•	•	•	?	?	_	_
Monochlorobenzene	•	•	•	•	•	•	_	?	V	V
Nitrobenzene	•	0	•	•	•	•	_	?	_	_
n-Pentane	•	•	•	•	•	•	•	?	V	V
Perchloroethylene	•	•	•	•	•	•	•	?	V	V
Pyridine	_	_	•	•	•	•	_	_	_	_
Carbon tetrachloride	0	•	•	•	•	•	?	•	_	?
Tetrahydrofuran	_	_	•	•	•	•	_	_	_	
Toluene	•	•	•	•	•	•	?	•	_	_

Key to symbols see next page.

	Cellulose Acetate	Cellulose Nitrate	Reg. Cellulose	PTFE	Poly- amide	Glass Fiber	Polycar- bonate	Poly- ether- sulfone	Sartobran® P Cartridge	Sartofluor® Cartridge
Solvents	111	113	184	118	250	134	230	154		
Trichloroethane	0	•	•	•	?	•	?	?	-	?
Trichloroethylene	•	•	•	•	•	•	-	•	-	?
Xylene	•	•	•	•	•	•	•	•	-	_
Acids										
Acetic acid, 25%	•	•	•	•	0	?	0	•	•	?
Acetic acid, 96%	_	_	•	•	-	?	?	•	_	•
Hydrofluoric acid, 25%	•	0	0	•	-	?	•	?	-	_
Hydrofluoric acid, 50%	•	0	_	•	-	?	•	?	-	_
Perchloric acid, 25%	_	0	0	•	-	?	?	?	-	•
Phosphoric acid, 25%	•	0	0	•	-	?	?	?	•	•
Phosphoric acid, 85%	0	0	0	•	-	?	_	?	-	V/E
Nitric acid, 25%	_	0	_	•	-	?	•	•	-	V
Nitric acid, 65%	_	_	_	•	-	?	•	•	-	_
Hydrochloric acid, 25%	_	0	_	•	-	?	•	•	-	V/E
Hydrochloric acid, 37%	_	_	_	•	-	?	•	•	-	V/E
Sulfuric acid, 25%	-	0	0	•	-	•	?	•	-	•
Sulfuric acid, 98%	-	-	_	•	-	?	-	?	-	-
Trichloroacetic acid, 25%	-	0	•	•	-	?	?	?	-	•
Bases										
Ammonium, 1N	•	•	0	•	•	•	_	•	E	•
Ammonium hydroxide, 25%	_	0	_	0	•	0	-	•	-	•
Potassium hydroxide,32%	_	_	0	•	0	0	_	•	-	•
Sodium hydroxide, 32%	_	-	0	•	0	0	-	•	-	•
Sodium, 1N	0	-	0	•	•	•	-	•	-	•
Aqueous Solutions										
Formaline, 30%	0	•	0	•	0	•	•	•	-	•
Sodium hypochlorite, 5%	•	0	•	•	0	•	?	?	-	•
Hydrogen peroxide, 35%	•	•	0	•	0	?	?	?	•	•

Key to Symbols

= compatible
 = limited compatibility

- = not compatible ? = not tested

E = compatible after replacing silicone O-ring with an EPDM O-ring V = compatible after replacing the silicone O-ring with a Viton O-ring

Contact time: 24 hours at 20°C

Chemical compatibilities can be influenced by various factors. Therefore, we recommend that you confirm compatibility with the liquid you wish to filter by performing a trial filtration run before you begin with actual filtration.

2. Filter Holder | Cartridge Housing | O-ring Materials

	Glass	Poly- carbonate	Poly- propylene	PTFE	Stainless Steel	EPDM O-ring	PTFE O-ring	Silicone O-ring	Viton O-ring
Solvents									
Acetone	•	0	•	•	•	•	•	-	-
Acetonitrile	•	?	•	•	•	0	•	_	•
Gasoline	•	0	•	•	•	-	•	-	•
Benzene	•	-	-	•	•	-	•	-	•
Benzyl alcohol	•	-	•	•	•	0	•	•	•
n-Butyl acetate	•	-	0	•	•	•	•	-	-
n-Butanol	•	•	•	•	•	•	•	•	•
Cellosolve	•	-	_	•	•	0	•	-	-
Chloroform	•	-	_	•	•	_	•	_	•
Cyclohexane	•	0	•	•	•	_	•	_	•
Cyclohexanone	•	-	•	•	•	_	•	_	_
Diethylacetamide	•	-	?	•	•	?	•	•	_
Diethyl ether	•	-	0	•	•	_	•	_	_
Dimethyl formamide	•	_	•	•	•	•	•	0	_
Dimethylsulfoxide	•	?	?	•	•	?	•	0	_
Dioxane	•	_	0	•	•	•	•	_	_
Ethanol, 98%	•	•	•	•	•	•	•	•	•
Ethyl acetate	•	_	•	•	•	•	•	_	_
Ethylene glycol	•	•	•	•	•	•	•	•	•
Formamide	•	_	•	•	•	•	•	_	0
Glycerine	•	0	•	•	•	•	•	•	•
n-Heptane	•	•	•	•	•	_	•	•	•
n-Hexane	•	•	•	•	•	_	•	_	•
Isobutanol	•	•	•	•	•	•	•	•	•
Isopropanol	•	0	•	•	•	•	•	•	•
Isopropyl acetate	•	•	•	•	•	•	•	_	_
Methanol, 98%	•	_	•	•	•	•	•	•	•
Methyl acetate	•	?	•	•	•	•	•	_	_
Methylene chloride	•	_	_	•	•	_	•	_	0
Methyl ethyl ketone	•	_	•	•	•	•	•	_	_
Methyl isobutyl ketone	•	_	?	•	•	_	•	_	_
Monochlorobenzene	•	_	•	•	•	_	•	_	•
Nitrobenzene	•	_	0	•	•	_	•	_	_
n-Pentane	•	•	•	•	•	_	•	_	•
Perchloroethylene	•	<u> </u>	0	•	•	_	•	_	•
Pyridine	•		0	•	•		•		
Carbon tetrachloride	•		0	•	•		•		•
Tetrahydrofuran	•		0	•	•		•		
Toluene	•	-	•	•	•	-	•	-	0

Key to symbols see next page.

	Glass	Poly- carbonate	Poly- propylene	PTFE	Stainless Steel	EPDM O-ring	PTFE O-ring	Silicone O-ring	Viton O-ring
Solvents									
Trichloroethane	•	-	?	•	•	-	•	-	•
Trichloroethylene	•	-	-	•	•	_	•	-	•
Xylene	•	-	0	•	•	_	•	-	0
Acids									
Acetic acid, 25%	•	•	•	•	•	•	•	•	-
Acetic acid, 96%	•	-	•	•	•	•	•	?	-
Hydrofluoric acid, 25%	-	-	•	•	-	0	•	-	0
Hydrofluoric acid, 50%	_	-	•	•	-	0	•	-	0
Perchloric acid, 25%	•	0	•	•	-	•	•	-	•
Phosphoric acid, 25%	•	0	•	•	0	•	•	-	•
Phosphoric acid, 85%	•	0	•	•	0	•	•	_	•
Nitric acid, 25%	•	-	•	•	-	0	•	_	•
Nitric acid, 65%	•	-	-	•	-	-	•	-	•
Hydrochloric acid, 25%	•	0	•	•	-	0	•	_	•
Hydrochloric acid, 37%	•	-	•	•	-	•	•	-	•
Sulfuric acid, 25%	•	•	•	•	0	•	•	-	•
Sulfuric acid, 98%	•	-	-	•	-	-	•	-	•
Trichloroacetic acid, 25%	•	0	•	•	-	•	•	-	-
Bases									
Ammonium, 1N	•	-	•	•	•	•	•	-	_
Ammonium hydroxide, 25%	•	-	•	•	•	•	•	•	-
Potassium hydroxide, 32%	•	-	•	•	•	•	•	0	0
Sodium hydroxide, 32%	•	-	•	•	•	•	•	0	•
Sodium, 1N	•	-	•	•	•	•	•	•	•
Aqueous Solutions									
Formaline, 30%	•	•	•	•	•	•	•	0	•
Sodium hypochlorite, 5%	•	•	•	•	•	•	•	•	•
Hydrogen peroxide, 35%	•	•	•	•	•	•	•	•	•

Key to Symbols

= compatible- = not compatible = limited compatibility

? = not tested

Contact time: 24 hours at 20°C

Chemical compatibilities can be influenced by various factors. Therefore, we recommend that you confirm compatibility with the liquid you wish to filter by performing a trial filtration run before you begin with actual filtration.

3. Ready-to-Connect Filtration Units

	Midisart® 2000	Minisart [®]	Minisart [®] HY	Minisart [®] RC	Minisart [®] SRP	Sartobran® 300	Sartobran® P Capsule	Sartofluor® Capsule	Sartolab [®] P20
Solvents									
Acetone	•	_	_	•	-	_	-	•	-
Acetonitrile	•	_	?	•	•	?	?	?	?
Gasoline	•	•	•	•	•	•	•	•	0
Benzene	•	_	_	?	•	_	-	0	_
Benzyl alcohol	•	?	?	?	•	0	0	•	-
n-Butyl acetate	•	-	_	?	•	•	•	•	-
n-Butanol	•	0	0	•	•	•	•	•	•
Cellosolve	0	_	_	•	0	_	-	0	_
Chloroform	•	-	-	•	•	_	-	•	-
Cyclohexane	•	-	_	?	•	0	0	•	0
Cyclohexanone	•	_	_	?	•	_	-	•	_
Diethylacetamide	•	_	_	•	•	_	-	•	_
Diethyl ether	•	?	?	?	•	0	0	•	-
Dimethyl formamide	•	-	-	?	•	_	_	•	_
Dimethylsulfoxide	•	-	-	•	•	-	-	•	_
Dioxane	•	_	_	•	•	_	-	0	_
Ethanol, 98%	•	_	_	•	•	•	•	•	•
Ethyl acetate	•	0	0	•	•	-	-	0	-
Ethylene glycol	•	?	?	•	•	•	•	•	•
Formamide	•	?	?	?	•	?	?	•	_
Glycerine	•	•	•	?	•	•	•	•	0
n-Heptane	•	•	•	?	•	•	•	•	•
n-Hexane	•	•	•	•	•	•	•	•	•
Isobutanol	•	0	0	•	•	0	0	•	0
Isopropanol	•	0	0	-	•	•	•	•	0
Isopropyl acetate	•	0	0	?	•	0	0	•	0
Methanol, 98%	•	-	-	•	•	•	•	•	-
Methyl acetate	•	-	_	?	•	_	-	•	_
Methylene chloride	•	-	-	•	•	-	-	0	-
Methyl ethyl ketone	•	-	-	•	•	_	-	•	-
Methyl isobutyl ketone	•	?	?	?	•	?	?	•	_
Monochlorobenzene	•	?	?	?	•	•	•	•	_
Nitrobenzene	•	?	?	?	•	0	0	•	-
n-Pentane	•	•	•	•	•	•	•	•	•
Perchloroethylene	•	0	0	?	•	0	0	•	_
Pyridine	•	-	_	?	•	_	-	•	_
Carbon tetrachloride	•	0	0	?	•	0	0	•	-
Tetrahydrofuran	•	-	-	•	•	_	-	0	-
Toluene	•	-	-	•	•	•	•	•	-

Key to symbols see next page.

	Midisart® 2000	Minisart [®]	Minisart [®] HY	Minisart [®] RC	Minisart [®] SRP	Sartobran® 300	Sartobran® P Capsule	Sartofluor® Capsule	Sartolab® P20
Solvents									
Trichloroethane	•	0	0	•	•	?	?	•	-
Trichloroethylene	0	?	?	?	0	-	-	-	-
Xylene	•	-	-	•	•	0	0	•	-
Acids									
Acetic acid, 25%	•	0	0	?	?	•	•	•	•
Acetic acid, 96%	•	_	_	?	•	_	_	•	_
Hydrofluoric acid, 25%	•	0	0	?	•	•	•	•	-
Hydrofluoric acid, 50%	•	0	0	?	•	-	_	•	_
Perchloric acid, 25%	•	?	?	?	•	-	_	•	_
Phosphoric acid, 25%	•	•	•	?	•	•	•	•	•
Phosphoric acid, 85%	-	?	?	?	-	0	0	-	0
Nitric acid, 25%	•	_	-	?	•	-	_	•	-
Nitric acid, 65%	•	_	_	?	•	-	_	0	_
Hydrochloric acid, 25%	•	_	_	?	•	-	_	•	_
Hydrochloric acid, 37%	•	-	_	?	•	-	-	•	_
Sulfuric acid, 25%	•	-	-	?	•	-	-	•	-
Sulfuric acid, 98%	•	_	_	?	•	-	-	•	_
Trichloroacetic acid, 25%	•	-	-	•	•	-	-	•	-
Bases									
Ammonium, 1N	•	•	•	?	•	•	•	•	-
Ammonium hydroxide, 25%	•	0	0	?	•	0	0	•	_
Potassium hydroxide, 32%	•	_	_	?	•	-	_	•	_
Sodium hydroxide, 32%	•	_	_	?	•	_	-	•	_
Sodium, 1N	•	0	0	?	•	0	0	•	_
Aqueous Solutions									
Formaline, 30%	•	_	_	?	•	0	0	•	0
Sodium hypochlorite, 5%	•	•	•	?	•	-	-	•	•
Hydrogen peroxide, 35%	•	•	•	?	•	•	•	•	•

Key to Symbols

● = compatible ○ = limited compatibility

Contact time: 24 hours at 20°C

Chemical compatibilities can be influenced by various factors. Therefore, we recommend that you confirm compatibility with the liquid you wish to filter by performing a trial filtration run before you begin with actual filtration.

88 Index

Index

Absorbent Pads 22
Accessories for vacuum filter holders and manifold systems 48
Airborne bacteria and viruses 76
Air Monitoring 71
AirPort MD8 73, 76
Air Sampler 72, 73, 75
Aluminum stack 77

BACTair[™] 75 Biosart[®] 100 Monitor 24, 25, 26, 39 Biosart[®] 100 Nutrient media 27 Biosart[®] 250 Funnel 34

Calibration Unit 48, 49
Case for MD8 airscan® 77
Cellulose acetate 7, 14, 16
Cellulose Nitrate
(Cellulose Ester) 7, 8, 10, 14, 57
Chemical Compatibility 81
Colony Counter 56
Combisart® multi-branch systems 35
Container for anaerobic incubation 57
Culture media 18, 22, 27, 75

Dispenser 13, 23 Dosing syringe 55

Filter dispenser 13 Filter holders and manifolds 35 Filter holders, individual 45

Gelatine membrane filters 74
Gridded membrane filters for colony counting 7
Gridded membrane filters, type 111 15
Gridded membrane filters, type 113 15
Gridded membrane filters, type 114 9, 11
Gridded membrane filters, type 130 9, 11
Gridded membrane filters, type 131 17
Gridded membrane filters, type 135 17
Gridded membrane filters, type 138 9, 11
Gridded membrane filters, type 139 9, 11

Hand-operated vacuum pump with gauge 55 High flow membranes 7, 24

Laboratory pump, 90% 54 Laboratory pump, 98% 54 Manifolds, multi-branch 45 MD8 airscan[®] 72, 73, 74, 76, 77, 78 MD8 Calibration Unit 48, 49 MD8 devices 76, 77 Media 18 Microsart® @filter 100 and 250 29 Microsart® @vance® 29 Microbiological Enumeration 5 Microsart® AMP Mycoplasma 68, 69 Microsart® Combi.jet 40 Microsart[®] e.jet 44, 52, 53 Microsart[®] e.motion 13, 21 Microsart[®] e.motion Dispenser 13 Microsart® e.motion Membrane Filters 12, 21 Microsart® Funnel 100 and 250 32 Microsart[®] maxi.vac 50, 51 Microsart[®] mini.vac 43, 50, 51 Minisart® SRP 39, 41 Multi-branch manifolds, traditional 45

NPS 18, 55 Nutrient media broth 27 Nutrient pad sets in petri dishes 18

Preassembled Monitors 24

Quick Connection for Tubings 41, 53

Ready-to-connect filtration units 86, 87 Ready-to-use units including media 24 Rubber vacuum hose 49

Sartochem® 61 Single-use funnels 34 Stainless steel filter holder, 50 mm, with vacuum control 45 Stainless steel funnels 35, 37 Sterisart® NF 61 Sterisart® Universal Pump 60 Suction Flask, 2 Liter Capacity 48

Vacusart[®] 43, 48, 49 Vacuum filtration system 42

Water jet pump 55 Water trap, Vacusart[®] 49 Woulff's bottle 49

Europe

Germany

Sartorius Stedim Biotech GmbH August-Spindler-Strasse 11 37079 Goettingen

Phone +49.551.308.0 Fax +49.551.308.3289

Sartorius Stedim Systems GmbH Robert-Bosch-Strasse 5 – 7 34302 Guxhagen

Phone +49.5665.407.0 Fax +49.5665.407.2200

France

Sartorius Stedim Biotech S.A. ZI Les Paluds Avenue de Jouques – CS 91051 13781 Aubagne Cedex

Phone +33.442.845600 Fax +33.442.845619

Sartorius Stedim France SAS ZI Les Paluds Avenue de Jouques – CS 71058 13781 Aubagne Cedex

Phone +33.442.845600 Fax +33.442.846545

Austria

Sartorius Stedim Austria GmbH Franzosengraben 12 1030 Vienna

Phone +43.1.7965763.18 Fax +43.1.796576344

Belgium

Sartorius Stedim Belgium N.V. Leuvensesteenweg, 248/B 1800 Vilvoorde

Phone +32.2.756.06.80 Fax +32.2.756.06.81

Hungary

Sartorius Stedim Hungária Kft. Kagyló u. 5 2092 Budakeszi

Phone +36.23.457.227 Fax +36.23.457.147

Italy

Sartorius Stedim Italy S.p.A. Via dell'Antella, 76/A 50012 Antella-Bagno a Ripoli (FI)

Phone +39.055.63.40.41 Fax +39.055.63.40.526

Poland

Sartorius Stedim Poland Sp. z o.o. ul. Wrzesinska 70 62-025 Kostrzyn

Phone +48.61.647.38.40 Fax +48.61.879.25.04

Russian Federation

LLC "Sartorius ICR" Uralskaya str. 4, Lit. B 199155, Saint-Petersburg

Phone +7.812.327.5.327 Fax +7.812.327.5.323

Spain

Sartorius Stedim Spain SA C/Isabel Colbrand 10, Oficina 70 Poligono Industrial de Fuencarral 28050 Madrid

Phone +34.90.2110935 Fax +34.91.3589623

Switzerland

Sartorius Stedim Switzerland AG Ringstrasse 24 a 8317 Tagelswangen

Phone +41.52.354.36.36 Fax +41.52.354.36.46

U.K.

Sartorius Stedim UK Ltd. Longmead Business Centre Blenheim Road, Epsom Surrey KT19 9 QQ

Phone +44.1372.737159 Fax +44.1372.726171

America

USA

Sartorius Stedim North America Inc. 5 Orville Drive, Suite 200 Bohemia. NY 11716

Toll-Free +1.800.368.7178 Fax +1.631.254.4253

Argentina

Sartorius Argentina S.A. Int. A. Ávalos 4251 B1605ECS Munro Buenos Aires

Phone +54.11.4721.0505 Fax +54.11.4762.2333

Rrazil

Sartorius do Brasil Ltda Av. Dom Pedro I, 241 Bairro Vila Pires Santo André São Paulo Cep 09110-001

Phone +55.11.4451.6226 Fax +55.11.4451.4369

Mexico

Sartorius de México S.A. de C.V. Circuito Circunvalación Poniente No. 149 Ciudad Satélite 53100, Estado de México México

Phone +52.5555.62.1102 Fax +52.5555.62.2942

Asia | Pacific

Australia

Sartorius Stedim Australia Pty. Ltd. Unit 5, 7-11 Rodeo Drive Dandenong South Vic 3175

Phone +61.3.8762.1800 Fax +61.3.8762.1828

China

Sartorius Stedim Biotech (Beijing) Co. Ltd. No. 33 Yu'an Road Airport Industrial Park Zone B Shunyi District, Beijing 101300

Phone +86.10.80426516 Fax +86.10.80426580

Sartorius Stedim Biotech (Beijing) Co. Ltd. Shanghai Branch Office 3rd Floor, North Wing, Tower 1 No. 4560 Jin Ke Road Pudong District, Shanghai 201210

Phone +86.21.68782300 Fax +86.21.68782332 | 68782882

Sartorius Stedim Biotech (Beijing) Co. Ltd. Guangzhou Representative Office Unit K, Building 23 Huihua Commerce & Trade Building No. 80 Xianlie Middle Road Guangzhou 510070

Phone +86.20.37618687 | 37618651 Fax +86.20.37619051

India

Sartorius Stedim India Pvt. Ltd. #69/2-69/3, NH 48, Jakkasandra Nelamangala Tq 562 123 Bangalore, India

Phone +91.80.4350.5250 Fax +91.80.4350.5253

Japai

Sartorius Stedim Japan K.K. 4th Fl., Daiwa Shinagawa North Bldg. 8-11, Kita-Shinagawa 1-chome Shinagawa-ku, Tokyo, 140-0001 Japan

Phone +81.3.4331.4300 Fax +81.3.4331.4301

Malaysia

Sartorius Stedim Malaysia Sdn. Bhd. Lot L3-E-3B, Enterprise 4 Technology Park Malaysia Bukit Jalil 57000 Kuala Lumpur, Malaysia

Phone +60.3.8996.0622 Fax +60.3.8996.0755

Singapore

Sartorius Stedim Singapore Pte. Ltd. 1 Science Park Road, The Capricorn, #05-08A, Singapore Science Park II Singapore 117528

Phone +65.6872.3966 Fax +65.6778.2494

South Korea

Sartorius Korea Biotech Co., Ltd. 8th Floor, Solid Space B/D, PanGyoYeok-Ro 220, BunDang-Gu SeongNam-Si, GyeongGi-Do, 463-400

Phone +82.31.622.5700 Fax +82.31.622.5799