

FILTRATION | SEPARATION | PURIFICATION



Product Specifications

Media: Expanded PTFE Membrane Inner core, end caps, cage: Polypropylene

Support layers: Polypropylene

Gaskets/O-Rings: Buna-N, EPDM, Silicone, Teflon Encapsulated Viton (O-Rings only), Teflon (gaskets), Viton

Micron rating: 0.2 µm

Dimensions

Nominal lengths:

5" 9.75" 10" 20" 30" 40" 12.7 24.8 25.4 50.8 76.2 101.6 cm

Outside diameter: 2.7" (6.9 cm)

Inside diameter: 1.0" (2.54 cm)

Surface area: 7.3 ft² (0.68 m²) per 10" element


Operating Parameters

Maximum operating temperature: 195°F (90°C)

Maximum differential pressure: 75 psid @ 70°F (5.2 bar @ 21°C) 30 psid @ 176°F (2.1 bar @ 80°C) 15 psid @ 195°F (1.03 bar @ 95°C)

Maximum reverse differential pressure: 40 psid @ 70°F (2.8 bar @ 21°C)

Recommended change-out pressure: 35 psid (2.4 bar)



TefTEC[™] V Series Filter Cartridges

Economical Absolute Rated PTFE Membrane Filter Cartridges

TefTEC V cartridge filters are constructed with naturally hydrophobic PTFE membrane and polypropylene support layers and components. The economical PTFE membrane cartridge filter provides superior hydrophobicity as compared to polypropylene filters commonly used in compressed air applications, making it ideally suited for utility as well as tank vent applications, without the higher costs of the typical PTFE filter. Additionally, the filter has been demonstrated to produce sterile air utilizing a bacterial aerosol challenge methodology, emulating the actual removal character of the filter in vent applications.

FEATURES & BENEFITS

- Single-layer construction provides superior flow rates and minimizes filtration system size
- 100% Flushed with 18 megohm DI water and integrity tested
- Filters are manufactured, flushed, tested and packaged in an ISO Class 7 Cleanroom Environment
- Each filter element stamped with pore size, lot and serial number for identification and traceability
- Demonstrated bacterial removal in air with an aerosol challenge level of 107 Brevundimonas diminuta/10" cartridge
- · Complete qualification guide available

CERTIFICATIONS

- USP Class VI: Meets USP Class VI Biological Test for Plastics
- FDA Listed Materials: All materials comply with FDA Title 21 of the Code of Federal Regulations Sections 174.5, 177.1520, and 177.1550 as applicable for food and beverage contact.

Solvents

TYPICAL APPLICATIONS

- Tank Vents
- Aggressive chemicals
- Compressed gases Strong acids/bases

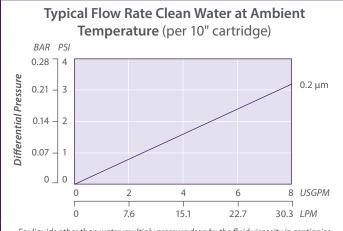
PERFORMANCE SPECIFICATIONS

- Steam/Autoclave: Cartridges will withstand at least 50 steam/autoclave 30 minute cycles @ 275°F (135°C)
- Integrity Test Values: Air Diffusion per 10 inch cartridge wet with 60/40 IPA/water. Contact Graver Technologies for specific method.

TefTEC V NOMENCLATURE INFORMATION							
Filter Type	Retention Rating (microns)	Nominal Length (inches)		End Configuration		Gasket or O-Ring	
TefTEC V Series	0.2	-5	-20	Р	Double Open End	В	Buna-N
		-9.75 [*]	-30	P2	226/Flat Single Open End	Е	EPDM
		-10	-40	P3	222/Flat Single Open End	s	Silicone
				P7	226/Fin Single Open End	т т	Teflon encap. Viton (O-Rings only)
				P8	222/Fin Single Open End		
				AM	Single Open End, Internal O-Ring		Teflon (gaskets)
Example: TefTEC V 0.2–20P2S			NPC	Double Open End, Internal O-Ring	V	Viton	
TefTEC V	0.2	-20		P2		S	

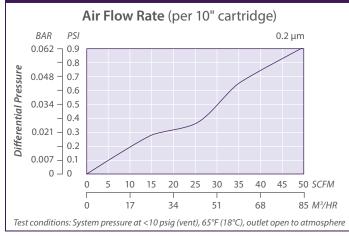
*Available only for DOE (P) configuration

TefTEC V FLOW RATE



For liquids other than water, multiply pressure drop by the fluid viscosity in centipoise

TefTEC V AIR FLOW RATE



INTEGRITY TEST SPECIFICATIONS

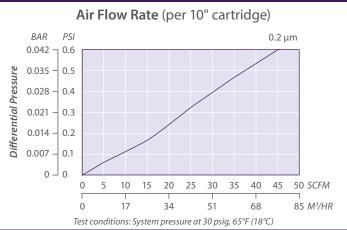
Air Diffusion per 10-inch cartridge wet with 60/40 IPA/water. Contact Graver Technologies for specific method.

Pore Size Specification

0.2 μm

TefTEC V AIR FLOW RATE

≤ 30 cc/min @ 9 psig (0.6 bar)



FOR MORE INFORMATION

GTX-354 6-21

DISTRIBUTED BY

Customer Service/ Technical Support: 1-888-353-0303

Europe (UK): +44-1424-777791 | China: +86-21-5238-6576 | Asia: +65 9671 9966

All information and recommendations appearing in this bulletin concerning the use of products described herein are based on tests believe to be reliable. However, It is the user's responsibility to determine the suitability for his own use of such products. Since the actual use by others is beyond our control, no guarantee, expressed or implied, is made by Graver Technologies as to the effects of such use or the results to be obtained. Graver Technologies assumes no liability arising out of the use by others of such products. Nor is the information herein to be construed as absolutely complexe, since additional information may be necessary or deirable when particular or exceptional conditions or circumstances exist or because of applicable laws or government regulations. TeTFEC is a trademark of Graver Technologies. LLC.



Graver Technologies | 302-731-1700 | 800-249-1990 info@gravertech.com | www.gravertech.com A member of The Marmon Group—A Berkshire Hathaway Company